EVALUATION OF INFESTATION DEGREES, AGE, STEM HEIGHT AND OCCURRENCE OF THE RED PALM WEEVIL, *Rhynchophorus ferrugineus* (COLEOPTERA: CURCULIONIDAE) ON CERTAIN DATE PALM ULTIVARS IN EGYPT

Abdel-Salam, A. H.¹; S.S. Awadalla¹ and K. M. Abdel-Hamid²

¹Economic Entomology Department, Faculty of Agriculture, Mansoura University, Mansoura 35516,, Egypt.

E-mail: adhabdelus@yahoo.com

²Central Laboratory for Date Palm Research and Development, Agricultural Research Center, Ministry of Agriculture, Egypt

ABSTRACT

The infestation degrees, age, and stem height by the red palm weevil (RPW), *Rhynchophorus ferrugineus* (Olivier) were evaluated on two cultivars (Zaglol and Samany) in four Governorates (Dakahlia, Qaluobia, Behera, and Giza) during four years (2003, 2004, 2005, and 2006) and occurrence of the insect stages was also recorded.

Based on the data from the four Governorates, the infestation by RPW was high in Giza Governorate, moderate in both Behera and Qaluobia, whereas the infestation was low in Dakahlia Governorate. The obtained results indicate that 4348 (16.88%) and 3132 (12.94%) date palms were found infested by RPW on Zaglol and Samany cultivars. The infestation was the highest in Giza Governorate while it was the lowest in Dakahlia Governorate on Zaglol and Samany cultivars. Out of 4348 infested date palms recorded during the survey, 3228 (74.24%) date palms were with low infestation, 725 (16.67%) with medium infestation, and 390 (8.96%) with high infestation on Zaglol cultivar. Meanwhile, with respect to Samany cultivar, 2356 (75.22%) date palms were with low infestation.

During the study period, the red palm weevil infestation on both cultivars was high in date palms belonging to the age group of 6-10 years followed by the date palms belonging to the age group of 1-5 years. Meanwhile, it was very low in the age group of 16-20 and >20 years.

The results indicated that the maximum infestation by RPW on Zaglol and Samany cultivars was found in date palms with stem height of 4.0 to 6.0 m, followed by the stem height of 0.0 to 3.0 m, 7.0 to 9.0 m, and 10.0 to 12.0 m, while it was low in date palms with stem height of >12 m. Based on the statistical analysis, there were significance differences between the different stem heights of date palms in all years among the Governorate. In addition, there were significance variations between Governorates among the same year in each stem height.

In conclusion, the data suggest that the insect had two main active seasons annually. The first adult brood was observed in February and the second one was in August.

Keywords: Thorough survey, *Rhynchophorus ferrugineus*, date palm cultivars, infestation degrees, occurrence, Egyptian Governorates

INTRODUCTION

The Red Palm Weevil (RPW), *Rhynchophorus ferrugineus* (Olivier) is one of the most serious palm pests in recent years in the Middle East countries and has caused a great damage (Farazmand *et al.*, 2000; Sacchetti *et al.*, 2006; Al-Ayedh, 2008; Bozbuga and Hazir, 2008). The RPW was discovered attacking palms in Sharkia region of Egypt in 1992 (Cox, 1993).

The larval stage of this insect feed within the trunk of palms and this behavior frequently kills the trees. The larvae can only bore in soft tissue; for example, in the tree crown, upper part of the trunk and at the base of petioles. They can also bore into the trunk of young palms and the decaying tissue of dying palms. The pest affects stems and growing points. It is very difficult to detect the RPW in the early stages of infestation. Generally, it is detected only after the palm has been severely damaged. Careful observation may reveal the following signs which are indicative of the presence of the pest: holes in the crown or trunk from which chewed-up fibers are ejected (this may be accompanied by the oozing of brown viscous liquid); crunching noise produced by the larvae feeding can be heard when the ear is placed to the trunk of the palm; withered bud/crown. The weevils are attracted to dying or damaged parts of palms but it is possible that undamaged palms are also attacked (Farazmand *et al.*, 2000; Sacchetti *et al.*, 2006; Al-Ayedh, 2008).

Rhynchophorus ferrugineus can reared in a wide range of climates, and this is largely because the larvae feed protected within their host palms (Wattanapongsiri, 1966). This weevil is able to complete several generations in a year (Rajamanickam et al., 1995); frequently, several generations can be passed in the same host tree before the tree collapses. In addition, in the Middle East, the bulk and quick movement of date palm offshoots as planting material has led to the rapid spread of the pest (Abraham et al., 1998). All of these factors (along with others, such as being polyphagous) contribute to the weevil's ability to colonize and breed at new sites and for populations to reach outbreak levels. The main factor limiting numbers is the number of suitable breeding sites (Kalshoven, 1981). These will be far more numerous in a managed plantation than in a natural habitat. Under some circumstances, natural enemies are also very likely to be important in limiting the distribution and incidence of the red palm weevil. The excessive use of insecticides is likely to limit the activity of natural enemies in plantations (Sacchetti et al., 2006; Bozbuga and Hazir, 2008). The apparent general absence of natural enemies in the date palm plantations in the countries of the Middle East would explain why the red palm weevil has a particularly devastating impact in this region (Cox, 1993; Sacchetti et al., 2006; Bozbuga and Hazir, 2008).

The survey studied in this work classifying infestation levels due to *R*. *ferrugineus* on date palm and provide pest managers a valuable tool to confidently decide on initiating area-wide management of *R*. *ferrugineus* in date palm plantations of Egypt, besides assisting assessment of the impact of on going management programs thereby optimizing the use of resources available and will enable to formulate an integrated pest management (IPM) program for controlling the RPW infestation. Scarce information is available on the seasonal abundance, infestation degrees, and susceptibility of certain date palm cultivars to RPW. Therefore, the objective of this study was to evaluate a thorough survey of RPW infestation in different Governorates to provide knowledge about the susceptibility of different date palm cultivars to infestation on the stem, and most susceptible age group

of the date palm to gather certain information about the pest incidence and to describe the occurrence of RPW.

MATERIALS AND METHODS

The infestation of RPW was carried out from thorough survey during 2003, 2004, 2005 and 2006 years in four Governorates (Dakahlia, Behera, Qaluobia, and Giza) on the two cultivars namely Zaglol and Samany. The total number of date palms, level of infestation, and date of recording months were recorded half monthly. The infestation degrees were recorded as follows: low=dryness of the outer leaves and slight or no odor, Medium=oozing of brown fluid from the holes in the stem, medium to large larvae are present after removing leaf base cover, damage stem tissues, and no cocoon-if present, they will be only 1-5 cocoons and high=presence of chewed fibers mainly in stem, with bad smell, many cocoons are noticeable, yellowing of the third leaf-row, sometimes yellowing of internal leaves and the flag leaf, trunk lodging, and death of palm.

The infestation by RPW on certain date palm cultivars were categorized into 5 age groups as: 1-5, 6-10, 11-15, 16-20 and >20 years. Total number of date palms and number of infested palms were recorded under each age group. In addition, data were collected on RPW infestation in relation to stem height of date palm. The height levels were categorized into 8 levels as: 0 - 0.5, 0.6 - 1.0, 1.1 - 1.5, 1.6 - 2.0, 2.1 - 2.5, 2.6 - 3.0, 3.1 - 3.5 and > 3.5 m height from ground level. The number of date palms infested under each height group was recorded.

All stages (eggs, larvae, and adults, as well as empty and occupied cocoons) were removed and counted from infested date palms. All cocoons were opened to determine the stadium of the weevil (last instar larva, prepupa, pupa, or adult). Infested date palm cultivar (Zaglol) stems were sectioned with a chainsaw and a sharp and heavy-bladed knife.

Statistical analysis

Data for RPW infestation in different Governorates, the susceptibility of different date palm cultivars to infestation, place of infestation on the stem, and most susceptible age group of the date palm were subjected to an analysis of variance (ANOVA) and means were separated by a Duncan's Multiple Range test when the ANOVA was significant at P < 0.01 (CoHort Software, 2004).

RESULTS AND DISCUSSION

Infestation by RPW in certain Governorates:

From 2003 to 2006, a total 49940 date palms were observed on the two cultivars (Zaglol and Samany) in four Governorates to determine the infestation percentage of red palm weevil (Tables 1 and 2). The infestation level during the period of study on the two cultivars was 16.88 and 12.94%.

During 2003 on Zaglol cultivar, 847 (12.52%) date palms were found infested by RPW. The infestation was the highest (14.39%) in Giza Governorate while it was the lowest (11.11%) in Dakahlia Governorate.

The infestation ranged from 13.72 to 18.62% in 2004 in the four Governorates with the same trend of 2003 (Table 1). Out of 1214 infested

Abdel-Salam, A. H. et al.

date palms recorded during the survey in 2005, 355 (22.46%) date palms were in Giza Governorate, while 248 (16.75%) were infested in Dakahlia Governorate. Among the infested date palms in 2006, 354 (22.54%) date palms had infested in Giza Governorate and 276 (17.08%) date palms in Dakahlia Governorate (Table 1).

					-	degrees		- 3			
Se			Ner	Total							
Governorates	Year	Low		Medium		Hig	h	Tot infes date	sted	Non infested date	
202		No.	%	No.	%	No.	%	No.	%	palm	
		(mean)		(mean)		(mean)					
Dakahlia		134 (11.2) A ^c	74.44	30 (2.5) B ^b	16.66	16 (1.3) B⁵	8.88	180	11.11	1440	1620
Qaluobia		142 (11.8) A ^c	72.82	37 (3.1) B ^a	18.90	16 (1.3) C [♭]	8.21	195	11.78	1460	1655
Behera	2003	166 (13.8) A ^b	74.43	35 (2.9) B ^b	15.60	22 (1.8) B ^a	9.86	223	12.67	1537	1760
Giza		182 (15.2) Aª	73.09	40 (3.3) B ^a	16.06	27 (2.2) B ^a	10.84	249	14.39	1481	1730
Total		624	73.67	142	16.76	81	9.56	847	12.52	5918	6765
Dakahlia		170 (13.3) A ^b	72.64	41 (3.4) B ^a	17.52	23 (1.9) C ^a	9.82	234	13.72	1471	1705
Qaluobia	4	167 (13.9) A ^b	69.87	47 (3.9) B ^a	19.66	25 (2.1) C ^a	10.46	239	14.61	1396	1635
Behera	2004	185 (15.4) Aª	70.34	48 (4.0) B ^a	18.25	30 (2.5) C ^a	11.40	263	16.18	1362	1625
Giza		201 (16.7) A ^a	67.67	57 (4.7) B ^a	19.19	39 (3.2) B ^a	13.13	297	18.62	1298	1595
Total		723	69.99	193	18.68	117	11.32	1033	15.74	5527	6560
Dakahlia		190 (15.8) A ^c	76.61	39 (3.2) B ^a	15.72	19 (1.6) C ^a	7.66	248	16.75	5527	1480
Qaluobia	10	218 (18.2) A ^b	75.69	44 (3.7) B ^a	15.27	26 (2.2) B ^a	9.02	288	19.86	1232	1450
Behera	2005	244 (20.3)A ^{ab}	75.54	53 (4.4) B ^a	16.41	26 (2.2) C ^a	8.04	323	20.37	1162	1585
Giza		266 (22.1) Aª	74.92	57 (4.9) B ^a	16.05	32 (2.7) C ^a	9.01	355	22.46	1225	1580
Total		918	75.61	193	15.89	103	8.48	1214	19.91	4881	6095
Dakahlia		213 (17.7)A ^c	77.17	43 (3.6)B ^a	15.57	20 (1.7)C ^a	7.24	276	17.08	1339	1615
Qaluobia	6	231 (19.2)A ^b	76.49	49 (4.1)B ^a	16.22	22 (1.8)C ^a	7.28	302	18.99	1288	1590
Behera	2006	244 (20.3)A ^{ab}	75.77	50 (4.2)B ^a	15.52	28 (2.3)C ^a	8.69	322	20.77	1228	1550
Giza		275 (22.9)Aª	77.68	55 (4.6)B ^a	15.53	24 (2.0)C ^a	6.77	354	22.54	1216	1570
Total		963	76.79	197	15.70	89	7.09	1254	19.82	5071	6325
General Total		3228	74.24	725	16.67	390	8.96	4348	16.88	21397	25745

Table (1): Infestation degrees by red palm weevil in certainGovernorates on Zaglol cultivar during 2003 till 2006.

Means followed by the same capital letter in a row between the different degrees of infestation in the same year while the same small letter in a column between the same degrees in the same year in the different Governorates.

During 2003 on Samany cultivar, 609 (9.78%) date palms were found infested by RPW (Table 2). The infestation was the highest (11.66%) in Giza Governorate while it was the lowest (8.18%) in Dakahlia Governorate. The infestation ranged from 11.61 to 13.31% in 2004 in the four Governorates with the same trend of 2003 (Table 1). Out of 854 infested date palms recorded during the survey in 2005, 248 (16.47%) date palms were in Giza Governorate, while 179 (12.26%) were infested in Dakahlia Governorate. Among the infested date palms in 2006, 269 (17.93%) date palms had infested in Giza Governorate and 195 (13.13%) date palms in Dakahlia Governorate (Table 2).

Infestation degrees by RPW:

The infestation by RPW on Zaglol date palms cultivar between 2003 and 2006 in four Governorates was shown in Table (1). Out of 847 infested date palms recorded during the survey of 2003 year, 624 (73.67%) date palms were with low infestation, 142 (16.76%) with medium infestation, and 81 (9.56%) with high infestation. Among the infested date palms, 723 (69.99%) date palms had low level of infestation, 193 (18.68%) date palms with medium level, and 117 (11.32%) date palms with high level of infestation during 2004. Among the infested date palms during 2005 year, 918 (75.61%) date palms had low level of infestation, 193 (15.89%) medium and 103 (8.48%) with high level of infestation. Among the infested date palms, 963 (76.79%) date palms had low level of infestation, 197 (15.70%) date palms with medium level, and 89 (7.09%) date palms with high level of infestation during 2006 (Table 1). Based on the statistical analysis, the low infestation was significant higher than the other two levels of infestation.

Red palm weevil infestation on Samany date palms cultivar between 2003 and 2006 in four Governorates is shown in Table (2). Out of 609 infested date palms during the survey of 2003 year, 465 (76.35%) date palms were with low infestation, 81 (13.30%) with medium infestation, and 63 (10.34%) with high infestation. Among the infested date palms during 2004, 547 (74.21%) date palms had low level of infestation, 110 (14.92%) date palms with medium level, and 80 (10.85%) date palms with high level of infestation. Among the infested date palms during 2005 year, 647 (75.76%) date palms had low level of infestation, 127 (14.87%) medium and 80 (9.36%) with high level of infestation. Among the infested date palms, 697 (74.78%) date palms had low level of infestation, 153 (16.41%) date palms with medium level, and 82 (8.79%) date palms with high level of infestation during 2006 (Table 2). The ANOVA indicated Means followed by the same capital letter in a row between the different degrees of infestation in the same year while the same small letter in a column between the same degrees in the same year in the different Governorates.

That the low infestation was significant higher than the other two levels of infestation. The infestation by RPW was increased from year to another year, and the later year was higher than other years on the two surveyed cultivars (Tables 1 and 2).Data obtained from the four different Governorates determined that the infestation by RPW was high in Giza Governorate, moderate in both Behera and Qaluobia, whereas the infestation was low in Dakahlia Governorate (Tables 1 and 2). Among the surveyed cultivars, the infestation by RPW was high on Zaglol than Samany in the four surveyed Governorates during the four years (Tables 1 and 2).

s			3 till 2 Non infeste								
Governorates	Year	Low Medium Height infested date palm					d date palm	Total			
Go		No. (mean)	%	No. (mean)	%	No. mean)	%	No	%		
Dakahlia		94 (7.8)A ^c	80.34	13 (1.1)B ^b	11.11	10 (1.7)B ^a	8.5	117	8.18	1313	1430
Qaluobia	3	98 (8.2)A ^c	73.13	20 (1.7)B ^b	14.92	16 (1.3)B ^a	11.9	134	9.21	1321	1455
	2003	122 (10.2)A ^b	75.30	23 (1.9)B ^{ab}	14.19	17 (1.4)B ^a	10.4	162	9.75	1498	1660
Giza		151 (12.6)A ^a	77.04	25 (2.1)B ^a	12.75	20 (1.7)B ^a	10.20	196	11.66	1484	1680
Total		465	76.35	81	13.30	63	10.34	609	9.78	5616	6225
Dakahlia		122 (10.2)A ^b	78.70	17 (1.4)B ^a	10.96	16 (1.3)B ^a	10.32	155	11.61	1180	1335
Qaluobia	04	131 (10.9)Aª	72.77	29 (2.4)B ^a	16.11	20 (1.7)B ^a	11.11	180	12.12	1305	1485
Behera	2004	140 (11.7)A ^a	72.53	32 (2.7)B ^a	16.58	21 (1.7)C ^a	10.88	193	12.33	1372	1565
Giza		154 (12.8)A ^a	73.68	32 (2.7)B ^a	15.31	23 (1.9)B ^a	11.01	209	13.31	1361	1570
Total		547	74.21	110	14.92	80	10.85	737	12.37	5218	5955
Dakahlia		134 (11.2)A ^b	74.86	27 (2.2)B ^a	15.08	18 (1.5)B ^a	10.05	179	12.26	1281	1460
Qaluobia	15	140 (11.7)A ^b	74.46	30 (2.5)B ^a	15.95	18 (1.5)C ^a	9.57	188	12.45	1322	1510
	2005	183 (15.2)Aª	76.56	35 (2.9)B ^a	14.64	21 (1.7)B ^a	8.78	239	15.67	1286	1525
Giza		190 (15.8)A ^a	76.61	35 (2.9)B ^a	14.11	23 (1.9)C ^a	9.27	248	16.47	1257	1505
Total		647	75.76	127	14.87	80	9.36	854	14.23	5146	6000
Dakahlia		145 (12.1)A [♭]	74.35	31 (2.6)B ^a	15.89	19 (1.6)C ^a	9.74	195	13.13	1290	1485
Qaluobia	90	155 (12.9)A ^b	73.45	35 (2.9)B ^a	16.58	21 (1.7)B ^a	9.95	211	13.88	1309	1520
	2006	194 (16.2)A ^a	75.48	42 (3.5)B ^a	16.34	21 (1.7)C ^a	8.17	257	17.02	1253	1510
Giza		203 (16.9)A ^a	75.46	45 (3.7)B ^a	16.72	21 (1.7)C ^a	7.80	269	17.93	1231	1500
Total General Total		697 2356	74.78 75.22	153 471	16.41 15.04	82 305	8.79 9.74	932 3132	15.49 12.94	5083 21063	6015 24195

 Table (2): Infestation degrees by red palm weevil in certain

 Governorates on Samany cultivar during 2003 till 2006.

Means followed by the same capital letter in a row between the different degrees of infestation in the same year while the same small letter in a column between the same degrees in the same year in the different Governorates.

Infestation by RPW in different age groups of date palms:

During 2003, red palm weevil infestation on Zaglol cultivar was high being 30.69% in date palms belonging to the age group of 6-10 years followed by 25.38% in date palms belonging to the age group of 1-5 years. Meanwhile, it was very low (11.80%) in the age group of 16-20 and >20 years

(Table 3). These results indicated that young date palms of age between 6-15 years are preferred to attack by RPW and needs protection. The same trend was recorded in 2004, 2005, and 2006 in the four surveyed Governorates.

Red palm weevil infestation on Samany cultivar was high being 33.01, 29.57, 31.14, and 30.57% in date palms belonging to the age group of 6-10 years during 2003, 2004, 2005, and 2006, respectively, followed by 22.82, 24.83, 24.70, and 23.28% in date palms belonging to the age group of 1-5 years during 2003, 2004, 2005, and 2006, respectively. Meanwhile, it was very low (6.73, 8.14, 8.89, and 10.62%) in the age group of above 20 years during 2003, 2004, 2005, and 2006, respectively (Table 4). The same trend was recorded in the four surveyed Governorates.

Red palm weevil infestation at different stem heights of date palms:

The relationship between infestation by RPW and the stem height of the date palms is illustrated in Tables (5 and 6) for two cultivars (Zaglol and Samany) in four Governorates during four years (from 2003 till 2006).

Maximum infestation of 28.68% of RPW on Zaglol cultivar in 2003 was found in date palms with stem height of 4.0 to 6.0 m, followed by 24.79% in stem height of 0.0 to 3.0 m, 20.07% in stem height of 7.0 to 9.0 m, 14.87% in stem height of 10.0 to 12.0 m, while it was 11.57% in date palms with stem height of >12 m. As shown in Table (5), maximum infestation of 27.01% of RPW on Zaglol cultivar in 2004 was found in date palms with stem height of 4.0 to 6.0 m, followed by 24.87% in stem height of 0.0 to 3.0 m, 18.29% in stem height of 7.0 to 9.0 m, 15.97% in stem height of 10.0 to 12.0 m, while it was 13.84% in date palms with stem height of >12 m. The results presented in Table (5) indicated that maximum infestation of 28.41% of RPW on Zaglol cultivar was found in date palms with stem height of 4.0 to 6.0 m in 2005, followed by 22.65% in stem height of 0.0 to 3.0 m, 18.53% in stem height of 7.0 to 9.0 m, 16.06% in stem height of 10.0 to 12.0 m, while it was 14.33% in date palms with stem height of >12 m. In season 2006, maximum infestation of 27.91% of RPW on Zaglol cultivar was found in date palms with stem height of 4.0 to 6.0 m, followed by 23.44% in stem height of 0.0 to 3.0 m, 19.21% in stem height of 7.0 to 9.0 m, 15.23% in stem height of 10.0 to 12.0 m, while it was 14.19% in date palms with stem height of >12 m.

Maximum infestation of 27.98% of RPW on Zaglol cultivar in all years was found in date palms with stem height of 4.0 to 6.0 m, while it was 13.63% in date palms with stem height of >12 m. Based on the statistical analysis, there were significance differences between the different stem height of Zaglol cultivar in all years among the Governorate (Table 5). In addition, there were significance variations between Governorates among the same year in each stem height.

The data in Table (6) showed that maximum infestation of 37.76% of RPW on Samany cultivar in 2003 was found in date palms with stem height of 4.0 to 6.0 m, followed by 24.79% in stem height of 0.0 to 3.0 m, 17.89% in stem height of 7.0 to 9.0 m, 11.49% in stem height of 10.0 to 12.0 m, while it was 8.04% in date palms with stem height of >12 m.

Abdel-Salam, A. H. et al.

ТЗ

t4

Abdel-Salam, A. H. et al.

t5

Τ6

The results indicated that maximum infestation of 33.92% of RPW on Samany cultivar was found in date palms with stem height of 4.0 to 6.0 m, followed by 26.18% in stem height of 0.0 to 3.0 m, 20.21% in stem height of 7.0 to 9.0 m, 12.07% in stem height of 10.0 to 12.0 m, while it was 7.59% in date palms with stem height of >12 m. As shown in Table (5), maximum infestation of 33.60% of RPW on Samany cultivar in 2005 was found in date palms with stem height of 4.0 to 6.0 m, followed by 26.22% in stem height of 0.0 to 3.0 m, 19.20% in stem height of 7.0 to 9.0 m, 12.64% in stem height of 10.0 to 12.0 m, while it was 8.31% in date palms with stem height of >12 m. In season 2006, maximum infestation of 33.36% of RPW on Samany cultivar was found in date palms with stem height of 4.0 to 6.0 m, followed by 25.96% in stem height of 0.0 to 3.0 m, 19.74% in stem height of 7.0 to 9.0 m, 12.12% in stem height of 10.0 to 12.0 m, while it was 8.79% in date palms with stem height of >12 m. Average of maximum infestation of 34.41% of RPW on Samany cultivar in all years was found in date palms with stem height of 4.0 to 6.0 m, while it was 8.23% in date palms with stem height of >12 m. The ANOVA indicated that there were significance differences between the different stem heights of Samany cultivar in all years among the Governorate (Table 6). Statistically, there were significance variations between Governorates among the same year in each stem height.

Occurrence of RPW:

In Dakahlia Governorate, eggs, larvae at different instars, pupae, and adults of *R. ferrugineus* were recorded during 2003 till 2006 on Zaglol cultivar only to determine the population density. The data in fig. (1) showed that In 2003, the insect population increased in the first week of January to reach its first peak.

The population of insect stages increased gradually from the first week of February to reach its second peak in the first week of August. Total numbers of insect stages were decreased during September, October, November, and December. The seasonal pattern was similar to observations during 2004 till 2006.

On Zaglol cultivar, eggs, larvae at different instars, pupae, and adults of *R. ferrugineus* were recorded during 2003 till 2006 on in Qaluobia Governorate. As appears from Fig. (2), In 2003, the insect population increased in the second week of February to reach its first peak. The population of insect stages increased gradually to reach its second peak in the second week of August. Total numbers of insect stages were decreased during September, October, November, and December. The seasonal pattern was similar to observations during 2004 till 2006.

Means followed by the same capital letter in a row between the different stem height in the same year while the same small letter in a column between the same stem height in the same year in the different Governorates.

In Behera Governorate, eggs, larvae at different instars, pupae, and adults of *R. ferrugineus* were recorded during 2003 till 2006 on Zaglol cultivar. From the data illustrated in Fig. (3), it could be noted that In 2003, the insect population increased in the third week of February to reach its first peak.

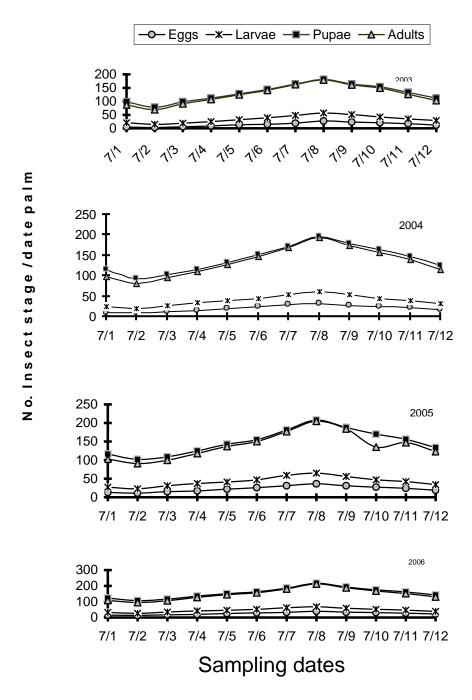
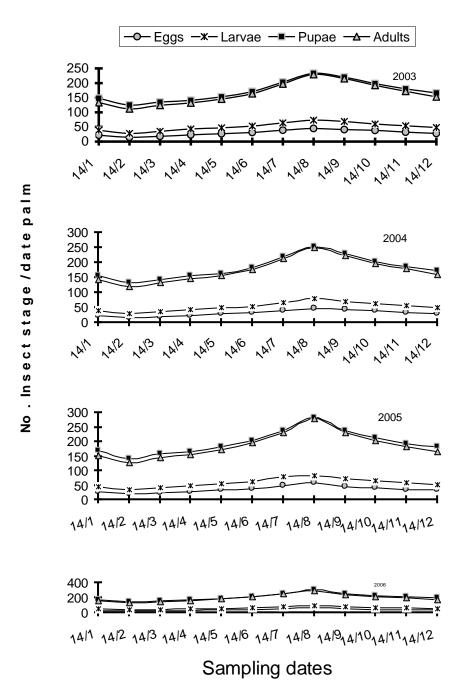
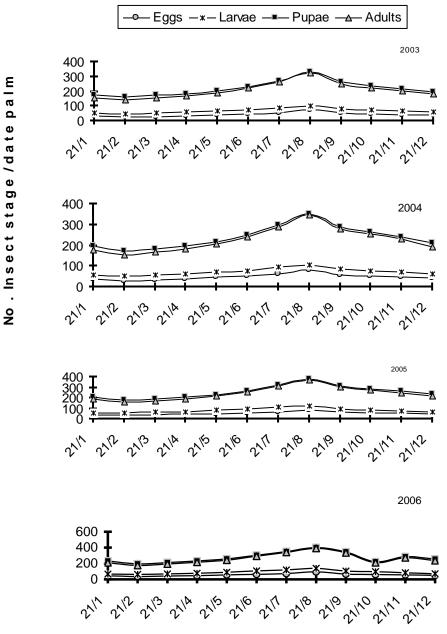


Figure1. Numbers of insect stages for RPW /date palm reared on Zaglol cultivar in Dakahlia Governorate for four years.







Sampling dates

Figure 3. Numbers of insect stages for RPW /date palm reared on Zaglol cultivar in Behera Governorate for four years.

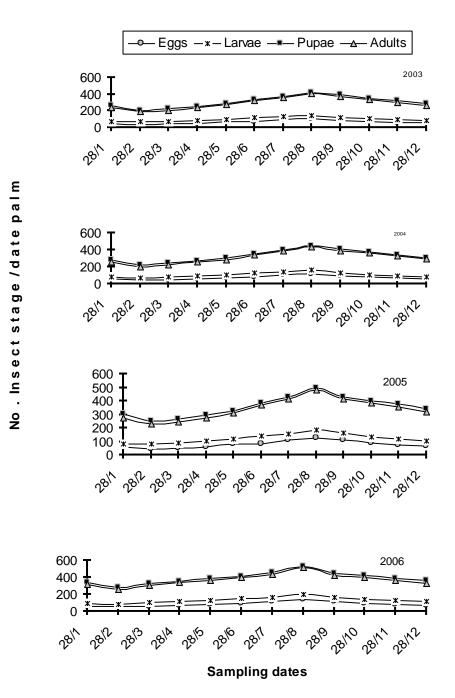


Figure. 4. Numbers of insect stages for RPW /date palm reared on Zaglol cultivar in Giza Governorate for four years.

The population of insect stages increased gradually to reach its second peak in the third week of August. Total numbers of insect stages were decreased during September, October, November, and December. The seasonal pattern was similar to observations during 2004 till 2006.

On Zaglol cultivar, eggs, larvae at different instars, pupae, and adults of *R. ferrugineus* were recorded during 2003 till 2006 on in Giza Governorate. Data presented in Table (4) illustrated that In 2003, the insect population increased in the fourth week of February to reach its first peak. The population of insect stages increased gradually to reach its second peak in the fourth week of August. Total numbers of insect stages were decreased during September, October, November, and December. The seasonal pattern was similar to observations during 2004 till 2006.

In Egypt, El-Garhy (1996) noted that captures rates of *R. ferrugineus* adult were highest in the months of April, May and June, which corresponds to the onset of warmer weather. The higher capture rates during this period were probably due to the emergence of broods whose development was slowed by the cooler winter months. In addition, El-Sebay (2003) in Egypt, determined the seasonal abundance and seasonal activity of *R. ferrugineus* during 1996-2001. He indicated that *R. ferrugineus* had two main active seasons annually. The first adult brood was observed in April and the second one was in November.

While in India, Muralidharan *et al.* (1999) mentioned that the highest populations were observed in May, March and December during 1995, 1996 and 1997, respectively at Kachchh in Gujarat. In addition, Muralidharan *et al.* (2000) noted that the infestation was more in areas away from the coast and young plants (2-5 years) are more prone to weevil infestation. The point of attachment of suckers to mother palm is the most vulnerable portion to weevil attack and many generations are completed in a single palm. Also, Krishnakumar and Maheswari (2003) mentioned that the infestation of red palm weevil was significantly higher during June in all the districts surveyed, followed by that in September. The infestation was the lowest during February which may be due to higher temperature during the summer season. The district-wise infestation of weevil showed that significantly higher infestation was in Alappuzha in all the seasons and significantly less infestation was found in Thiruvnanthapuram.

In Saudi Arabia, Vidyasagar *et al.* (2000) reported that the peak adult population trapped was immediately after winter season during the months of April and May. A much smaller second peak was observed during October and November months just before the onset of winter. When the weather parameters were correlated with the weevil catch in different months, it was found that there was a drop in capture rate of weevils at the beginning of winter season. Also, Al-Ajlan and Abdulsalam (2005) in Saudi Arabia reported that the monthly mean number of captured adults increased gradually from February to April, reaching the peak in April, and then decreased from May to November on date palms in Al Qatif district, Al Jush. The highest mean number of captured adults was recorded in April. The population of *R. ferrugineus* was lowest from September to October and highest during April.

According to Abbas *et al.* (2006), the insect population increased gradually from January to reach its peak in March, April, or May in the United Arab Emirates.

In general, the insect had two main active seasons annually. The first adult brood was observed in February and the second one was in August. The active seasons varied from Governorate to another and from season to another season due to the climatic conditions.

REFERENCES

- Abbas, M. S. T; Hanounik, S. B; Shahdad, A.S. and Al-Bagham, S.A. (2006). Aggregation pheromone traps, a major component of IPM strategy for the red palm weevil, *Rhynchophorus ferrugineusin* date palms (Coleoptera: Curculionidae. Journal of Pest Science. 79: 2, 69-73.
 Abraham, V.A., Al Shuibi, M.A., Faleiro, J.R., Abuzuhairah, R.A., Vidyasagar,
- Abraham, V.A., Al Shuibi, M.A., Faleiro, J.R., Abuzuhairah, R.A., Vidyasagar, P.S.P.V., (1998). An integrated management approach for red palm, *Rhynchphorus ferrugineus* Oliv. a key pest of date palm in the Middle East. Sultan Qabous Univ. J. Sci. Res. Agric. Sci. 3, 77–84.
 Al-Ajlan, A.M. and Abdulsalam, K.S. (2005). Efficacy of two pheromone types
- Al-Ajlan, A.M. and Abdulsalam, K.S. (2005). Efficacy of two pheromone types on red palm weevil, *Rhynchophorus ferrugineus* under Saudi Arabian conditions .Indian Journal of Plant Protection. 33: 220-222.
- Al-Ayedh, H. (2008). Evaluation of date palm cultivars for rearing the red date palm weevil, *Rhynchophorus ferrugineus*(Coleoptera: Curculionidae). Florida Entomol. 91: 353-358.
- Bozbuga, R. and Hazir, A. (2008). Pests of the palm (*Palmae* sp.) and date palm (*Phoenix dactylifera*) determined in Turkey and evaluation of red palm weevil (*Rhynchophorus ferrugineus* Olivier) (Coleoptera: Curculionidae). Bulletin OEPP/EPPO Bulletin. 38: 127-130.
- CoHort Software (2004). CoStat. www.cohort.com. Monterey, California, USA.
- Cox, M. L. (1993). Red palm weevil, *Rhynchophorus ferrugineus*, in Egypt. FAO-Plant-Protection- Bulletin 41:30-31.
- El-Garhy, M.E. (1996). Field evaluation of the aggregation pheromone of the red palm weevil, *Rhynchophorus ferrugineus* in Egypt .Brighton Crop Protection Conference: Pests & Diseases. Volume 3: Proceedings of an International Conference, Brighton, UK, 18-21 November 1996.1059-1064.
- El-Sebay, Y. (2003). Ecological studies on the red palm weevi,l *Rhynchophorus ferrugineus* Oliv. (Coleoptera : Curculionidae) in Egypt .Egyptian Journal of Agricultural Research. 81: 2, 523-529.
- Farazmand, H.; Rassoulian, G.R. and Bayat-Assadi, H. (2000). Comparative notes on growth and development of red palm weevil, *Rhynchophorus ferrugineus* Oliv. (Col.: Curculionidae), on date palm varieties in Saravan Region. J. Entomol. Soc. Iran 19: 1-14.
- Kalshoven, L. G. E. (1981). Pests of crops in Indonesia. P. T. Ichtiar Baru-Von Hoeve, Jakarta, pp. 487- 492.
- Krishnakumar, R. and Maheswari, P. (2003). Seasonal infestation of red palm weevil, *Rhynchophorus ferrugineus* (Oliv.) in Kerala Insect Environment. 9: 174-175.
- Muralidharan, C. M.; Sodagar, N. N. and Vaghasia, U. R. (2000). Survey, distribution, extent of damage, field behaviour and biology of red palm weevil, *Rhynchophorus ferrugineus* Oliv. on date groves of Kachchh (Gujarat). Gujarat Agricultural University Research Journal. 25: 9-14.

- Muralidharan, C.M.; Vaghasia, U.R. and Sodagar, N.N. (1999). Population, food preference and trapping using aggregation pheromone (ferrugineol) on red palm weevil (*Rhynchophorus ferrugineus*). Indian Journal of Agricultural Sciences. 69: 602-604.
- Indian Journal of Agricultural Sciences. 69: 602-604.
 Rajamanickam, K.; Kennedy, J.S. and Christopher, A. (1995). Certain components of integrated management for red palm weevil, *Rhynchophorus ferrugineus* F. (Curculionidae: Coleoptera) on coconut. Mededelingen Faculteit Landbouwkundige en Toegepaste Biologische Wetenschappen 60: 803-805.
- Sacchetti, P.; Camera, A.; Granchietti, A.; Rosi, MC; Marzialetti, P. (2006). Identification, biology and spread of the Red Palm Weevil *Rhynchophorus ferrugineus* (Olivier) in Italy. Informatore Fitopatologico. 56: 35-40.
- Fitopatologico. 56: 35-40. Vidyasagar, P. S.; Al-Saihati, P.V; Al-Mohanna, A. A.; Subbei, O. E. and Al Abdul Mohsin, A.M. (2000). Management of red palm weevil *Rhynchophorus ferrugineus* Oliv., a serious pest of date palm in Al Qatif, Kingdom of Saudi Arabia .Journal of Plantation Crops. 28: 35-43.

Wattanapongsiri, A. (1966). A revision of the genera *Rhynchophorus* and *Dynamis* (Coleoptera: Curculionidae). Science Bulletin 1:1-328.

تقييم درجات الإصابة وتأثير عمر وإرتفاع ساق النخلة والتواجد لحشرة سوسة النخيل الحمراء على بعض أصناف نخيل البلح في مصر عادل حسن عبدالسلام'، سمير صالح عوض الله' و خالد محمد عبدالحميد ' ١- قسم الحشرات الإقتصادية - كلية الزراعــة - جامعة المنصورة ٢- المعمل المركزي للأبحاث وتطوير نخيل البلح – مركز البحوث الزراعية – وزارة الزراعة

تم دراسة تقييم درجات الأصابة وتأثير عمر وإرتفاع ساق النخلة والتواجد لحشرة سوسة النخيل الحمراء على صنفى زغلول وسمانى فى محافظات الدقهلية ، القليوبية ، البحيرة والجيزة لمدة أربع سنوات متتالية هى ٢٠٠٢ ، ٢٠٠٤ ، ٢٠٠٩ ، ٢٠٠٦ .

أظهرت النتائج أن درجات الإصابة كانت مرتفعة فى محافظة الجيزة ومتوسطة فى محافظتى البحيرة والقليوبية بينما كانت أقل مايمكن فى محافظة الدقهلية. من خلال الدراسة إتضح أيضاً أن نسبة الإصابة على كل من صنفى زغلول وسمانى كانت ١٦,٨٨ ، ١٢,٩٤ %. وكانت نسبة الإصابة مرتفعة فى محافظة الجيزة وكانت منخفضة فى محافظة الدقهلية. أوضحت النتائج أن من ٢٣٤٨ نخلة مصابة من صنف الزغلول كانت ٢٢٢٨ نخلة مصابة بنسبة ٧٤,٢٤ % بالمستوى المنخفض (Low) ، ٢٢٥ نخلة مصابة من (High) ، ٢٢٩ نخلة مصابة مصابة من المرتفع (الماله) ما على صنف السمانى فأوضحت النتائج أن ٢٣٦٦ نخلة مصابة من محافظ أما على صنف السمانى فأوضحت النتائج أن ٢٣٦٦ نخلة مصابة بالمستوى المرتفع أما على صنف السمانى فأوضحت النتائج أن ٢٣٦٦ نخلة مصابة بنسبة بالمستوى المرتفع (Low) ، ٢٢١ نخلة مصابة بنسبة ٢٥,٠٤ % بالمستوى المتوسط (Medium) ، ٣٠٥ نخلة مصابة ع٩.٧٤ (مصابة بالمستوى المرتفع (النتائج أن ٢٣٦٦ نخلة مصابة بالمستوى المرتفع

٩,٧٤ مصابة بالمستوى المرتفع (High) . وأظهرت النتائج أيضا أن نسبة الإصابة كانت مرتفعة في عمر النخلة من ٦-١٠ سنوات يليها عمر من ١-٥ سنة بينما كانت أقل نسبة إصابة في عمر من ٢٦-٢٠ ، وأكبر من ٢٠ سنة. وأوضحت النتائج أن نسبة الإصابة المرتفعة مرتبطة عندما كان إرتفاع الساق من صفر إلى ٢ متر ، من ٢ إلى ٩ متر ، من ١٠ إلى ٢١ متر بينما كانت أقل عندما كان إرتفاع الساق أكبر من ٢٢ متر ، بناءاً على نتائج التحليل الأحصائي يمكن أن نستنج أنه يوجد فروق معنوية بين نسب الإصابة لإرتفاعات ساق النخلة وبين سنوات الدر اسة لكل محافظة من محافظات الدراسة إلى جانب ذلك يوجد فرق معنوى بين المحافظات المختلفة لنفس السنة . أشارت الدراسة أنه يوجد فترتين سنوياً لتربية الحشرة ، الأولى في فبراير والثانية في أغسطس.

						Age	(years)					
		1-5		6-10		11-1	5	16-20	0	>20		
Governorates	Year	No. (mean)	%	No. (mean)	%	No. (mean)	%	No. (mean)	%	No. (mean)	%	Total of infested palm
Dakahlia		49 (4.08) A ^a	27.2	54 (4.5) A ^b	30.0	31 (2.58) B°	17.22	23 (1.92)Bª	12.77	23 (1.92)B ^a	12.77	180
Qaluobia		50 (4.16)Aª	25.64	59 (4.91)A⁵	30.25	37 (3.08)AB ^b	18.97	24 (2.0)B ^a	12.31	25 (2.08)B ^a	12.82	195
Behera	2003	58 (4.83)AB ^a	26.01	72 (6.0)Aª	32.28	41 (3.42)BC ^b	18.38	26 (2.16)C ^a	11.65	26 (2.16)C ^a	11.65	223
Giza	20	58 (4.83)A ^a	23.29	75 (6.25)Aª	30.12	63 (5.25)Aª	25.30	27 (2.25)B ^a	10.84	26 (2.16)B ^a	10.44	249
Total		215	25.38	260	30.69	172	20.30	100	11.80	100	11.80	847
Dakahlia		60 (5.0)AB ^a	25.64	70 (5.83)Aª	29.91	41 (3.42)BC⁵	17.52	34 (2.83)C ^a	14.52	29 (2.42)C ^a	12.39	234
Qaluobia		62 (5.16)AB ^a	25.94	72 (6.0)A ^a	30.12	45 (3.75)BC ^b	18.82	35 (2.92)C ^a	14.64	25 (2.08)C ^b	10.46	239
Behera	2004	65 (5.42)AB ^a	24.71	79 (6.58)Aª	30.03	49 (4.08)BC ^a	18.63	40 (3.33)C ^a	15.21	30 (2.5)C ^a	11.41	263
Giza	Ñ	70 (5.83) AB ^a	23.56	82 (6.83) A ^a	27.60	64 (5.33)AB ^a	21.54	44 (3.66)B ^a	14.81	37 (3.08)B ^a	12.45	297
Total		257	24.87	303	29.33	199	19.26	153	14.81	121	11.71	1033
Dakahlia		62 (5.17)AB⁵	25.00	74 (6.16)A°	29.83	48 (4.00)BC ^b	19.35	36 (3.00)Cª	14.51	28 (2.33)C ^a	11.29	248
Qaluobia		71 (5.92)AB ^{ab}	24.65	86 (7.16)A⁵	29.86	60 (5.00)BC⁵	20.83	40 (3.33)C ^a	13.88	31 (2.58)Cª	10.76	288
Behera	2005	75 (6.25)ABª	23.22	93 (7.75)A ^b	28.79	67 (5.58)Bª	20.74	44 (3.66)C ^a	13.62	44 (3.66)C ^a	13.62	323
Giza		80 (6.66)Bª	22.53	108 (9.00)Aª	30.42	73 (6.08)Bª	20.56	50 (4.16)Cª	14.08	44 (3.66)C ^a	12.39	355
Total		288	23.72	361	29.73	248	20.42	170	14.00	147	12.10	1214
Dakahlia		66 (5.50)B⁵	23.91	89 (7.42)A ^b	32.24	55 (4.58)BC ^b	19.92	38 (3.16)CDª	13.76	28 (2.33)D ^a	10.14	276
Qaluobia		(6.58)A ^{ab}	26.15	90 (7.5)A ^{ab}	29.80	57 (4.75)B ^b	18.87	42 (3.50)BC ^a	13.91	34 (2.83)C ^a	11.25	302
Behera	2006	80 (6.66)AB ^a	24.84	93 (7.75)A ^{ab}	28.88	68 (5.66)B ^{ab}	21.12	45 (3.75)C ^a	13.97	36 (3.00)C ^a	11.18	322
Giza		85 (7.08)Aª	24.01	100 (8.33)Aª	28.24	77 (6.42)A ^a	21.75	47 (3.92)B ^a	13.27	45 (3.75)B ^a	12.71	354
Total		310	24.72	372	29.66	257	20.49	172	13.71	143	11.40	1254
General Total		1070	24.61	1296	29.80	876	20.14	595	13.68	511	11.75	4348

 Table (3): Effect of tree age of Zaglol cultivar on infestation by red palm weevil in certain Governorates during 2003 till 2006.

Means followed by the same capital letter in a row between the different ages in the same year while the same small letter in a column between the same age in the same year in the different Governorates

Governorates							Tree age						
	Year	1-5		6-10		11-1	11-15		16-20		>20		
	Y	No. (mean)	%	No. (mean)	%	No. (mean)	%	No. (mean)	%	No. (mean)	%	infested palm	
Dakahlia		27 (2.25)Aª	23.07	44 (3.66)Aª	37.61	27 (2.25)A [♭]	23.07	15 (1.25)Bª	12.82	4 (0.33)Cª	3.41	117	
Qaluobia		30 (2.50)B ^a	22.38	49 (4.08)Aª	36.56	30 (2.50)B ^{ab}	22.38	19 (1.58)BC ^a	14.17	6 (0.50)C ^a	4.47	134	
Behera	2003	36 (3.0)AB ^a	22.22	52 (4.33)Aª	32.09	38 (3.16)AB ^a	23.45	22 (1.83)B ^a	13.58	14 (1.16)Bª	8.64	162	
Giza		46 (3.83)AB ^a	23.46	56 (4.66)Aª	28.57	49 (4.08)A ^a	25.00	28 (2.33)B ^a	14.28	17 (1.41)Bª	8.67	196	
Total		139	22.82	201	33.01	144	23.64	84	13.79	41	6.73	609	
Dakahlia		37 (3.08)Aª	23.87	49 (4.08)A ^a	31.61	33 (2.75)B⁵	21.29	24 (2.00)B ^a	15.48	12 (1.00)Cª	7.74	155	
Qaluobia		48 (4.00)Aª	26.66	52 (4.33)Aª	28.88	39 (3.25)ABª	21.66	26 (2.16)Bª	14.44	15 (1.25)Bª	8.33	180	
Behera	2004	48 (4.00)A ^a	24.87	55 (4.58)Aª	28.49	48 (4.00)A ^a	24.87	26 (2.16)B ^a	13.47	16 (1.33)Bª	8.29	193	
Giza		50 (4.16)AB ^a	23.92	62 (5.16)Aª	29.66	51 (4.25)Aª	24.40	29 (2.41)B ^a	13.87	17 (1.42)B ^a	8.13	209	
Total		183	24.83	218	29.57	171	23.20	105	14.24	60	8.14	737	
Dakahlia		43 (3.58)Aª	24.02	56 (4.66)A ^b	31.28	35 (2.91)B ^ь	19.55	27 (2.25)Bª	15.08	18 (1.50)Cª	10.05	179	
Qaluobia		50 (4.16)Aª	26.59	57 (4.75)A ^ь	30.31	40 (3.33)B ^{ab}	21.27	27 (2.25)Bª	14.36	14 (1.16)Cª	7.44	188	
Behera	2005	58 (4.83)B ^a	24.26	76 (6.33)Aª	31.79	54 (4.50)Bª	22.59	30 (2.50)C ^a	12.55	21 (1.75)Cª	8.78	239	
Giza	8	60 (5.00)Aª	24.19	77 (6.41)Aª	31.04	56 (4.66)B ^a	22.58	32 (2.66)C ^a	12.90	23 (1.92)Cª	9.27	248	
Total		211	24.70	266	31.14	185	21.66	116	13.58	76	8.89	854	
Dakahlia		45 (3.75)B⁵	23.07	62 (5.16)A⁵	31.79	39 (3.25)Bª	20.00	29 (2.42)C⁵	14.87	20 (1.66)C [♭]	10.25	195	
Qaluobia		51 (4.25)Aª	24.17	63 (5.25)A⁵	29.85	45 (3.75)B ^a	21.32	30 (2.50)C ^{ab}	14.21	22 (1.83)C ^{ab}	10.42	211	
Behera	2006	58 (4.83)AB ^a	22.56	80 (6.66)A ^a	31.12	56 (4.66)B ^a	21.78	36 (3.00)BC ^a	14.01	27 (2.25)C ^a	10.50	257	
Giza	2	63 (5.25)AB ^a	23.42	80 (6.66)A ^a	29.73	58 (4.83)B ^a	21.56	38 (3.16)B ^a	14.12	30 (2.50)C ^a	11.15	269	
Total		217	23.28	285	30.57	198	21.24	133	14.27	99	10.62	932	
General Total		750	23.94	970	30.97	698	22.28	438	13.98	276	8.81	3132	

Table (4). Effect of tree age of Samany cultivar on infestation by red palm weevil in certain Governorates during 2003 till 2006.

Means followed by the same capital letter in a row between the different ages in the same year while the same small letter in a column between the same age in the same year in the different Governorates.

						Ste	em height					
Governorates	ar	0-3 n	n	4-6 n	n	7-9 m	1	10-12		>12 m		Total
	Ye	No. (mean)	%	No. (mean)	%	No. (mean)	%	No. (mean)	%	No. (mean)	%	of infested palm
Dakahlia		48 (4.00)A ^a	26.66	57 (4.75)Aª	31.66	35 (2.91)AB ^a	19.44	25 (2.08)B ^a	13.88	15 (1.25)B ^b	8.33	180
Qaluobia		50 (4.16)AB ^a	25.64	57 (4.75)Aª	29.23	40 (3.33)ABC ^a	20.51	28 (2.33)BC ^a	14.35	20 (1.66)C ^{ab}	10.25	195
Behera	2003	53 (4.42)AB ^a	23.76	60 (5.00)A ^a	26.90	45 (3.75)AB ^a	20.17	35 (2.92)B ^a	15.69	30 (2.50)B ^a	13.45	223
Giza	2	(4.92)AB ^a	23.69	69 (5.75)Aª 243	27.71	50 (4.16)ABC ^a	20.08	38 (3.16)BC ^a	15.26	(2.75)C ^a	13.25	249
Total		210	24.79	243	28.68	170	20.07	126	14.87	98	11.57	847
Dakahlia		59 (4.92)Aª	25.21	66 (5.50)Aª	28.20	44 (3.66)AB ^a	18.80	35 (2.91)B⁵	14.95	30 (2.50)B ^a	12.82	234
Qaluobia		60 (5.00)Aª	25.10	66 (5.50)A ^a	27.61	(3.66)AB ^a	18.41	37 (3.08)B ^{ab}	15.48	(2.66)B ^a	13.38	239
Behera	2004	66 (5.50)Aª	25.09	68 (5.66)Aª	25.85	48 (4.00)AB ^a	18.25	45 (3.75)AB ^a	17.11	(2.00)B ^a	13.68	263
Giza	20	(6.00)AB ^a	24.24	(6.58)A ^a	26.59	(4.41)BC ^a	17.84	48 (4.00)C ^a	16.16	(3.75)C ^a	15.15	297
Total		257	24.87	279	27.01	189	18.29	165	15.97	143	13.84	1033
Dakahlia		62 (5.16)AB ^a	25.00	70 (5.83)A ^b	28.22	46 (3.83)BC⁵	18.54	36 (3.00)C ^b	14.51	34 (2.83)C ^b	13.70	248
Qaluobia		65 (5.42)AB ^a	22.56	(7.00)A ^{ab}	29.16	(4.16)B ^{ab}	17.36	(3.92)B ^b	16.31	42 (3.50)B ^{ab}	14.58	288
Behera	2005	(5.83)B ^a	21.67	92 (7.66)Aª	28.48	60 (5.00)B ^a	18.57	(<u>3.32)B</u> 53 (4.42)B ^a	16.40	48 (4.00)B ^a	14.86	323
Giza	20	78 (6.50)AB ^a	21.97	99 (8.25)A ^a	27.88	69 (5.75)BC ^a	19.43	59 (4.92)BC ^a	16.61	50 (4.16)C ^a	14.08	355
Total		275	22.65	345	28.41	225	18.53	195	16.06	174	14.33	1214
Dakahlia		68 (5.66)AB ^a	24.63	80 (6.66)A ^a	28.98	50 (4.16)BC ^a	18.11	40 (3.33)C ^a	14.49	38 (3.16)Cª	13.76	276
Qaluobia		(6.00)/(B 72 (6.00)AB ^a	23.84	(7.00)A ^a	27.81	(4.83)BC ^a	19.20	(3.83)C ^a	15.23	(3.50)C ^a	13.90	302
Behera	2006	(6.25)AB ^a	23.29	86 (7.16)Aª	26.71	65 (5.41)AB ^a	20.18	50 (4.16)B ^a	15.52	(3.83)B ^a	14.28	322
Giza	20	(6.58)AB ^a	22.31	100 (8.33)A ^a	28.24	68 (5.66)BC ^a	19.21	(4.58)C ^a	15.53	(4.33)C ^a	14.68	354
Total		294	23.44	350	27.91	241	19.21	191	15.23	178	14.19	1254
General Total		1036	23.82	1217	27.98	825	18.97	677	15.57	593	13.63	4348

Table (5): Effect of stem height of Zaglol cultivar on infestation by red palm weevil in certain Governorates during 2003 till 2006.

Means followed by the same capital letter in a row between the different stem height in the same year while the same small letter in a column between the same stem height in the same year in the different Governorate

J. Agric. Sci. Mansoura Univ., 33 (10), October, 2008

	1				Stem height								
Governorates	= [0-3 n		4-6 n		7-9 n		10-12		>12 n		Total	
Governorates	-	No. (mean)	%	No. (mean)	%	No. (mean)	%	No. (mean)	%	No. (mean)	%	of infested palm	
Dakahlia		30 (2.50)Bª	25.64	50 (4.16)Aª	42.73	20 (1.66)C⁵	17.09	10 (0.83)D ^b	8.54	7 (0.58)D ^b	5.98	117	
Qaluobia		35 (2.92)B ^a	26.11	57 (4.75)Aª	42.53	22 (1.83)C ^b	16.41	11 (0.92)D ^b	8.20	9 (0.75)D ^b	6.71	134	
Behera		40 (3.33)B ^a	24.69	59 (4.92)A ^a	36.41	30 (2.50)C ^a	18.51	20 (1.66)D ^a	12.34	13 (1.08)Dª	8.02	162	
Giza		46 (3.83)B ^a	23.46	46 (5.33)Aª	32.65	37 (3.10)B ^a	18.87	29 (2.42)C ^a	14.79	20 (1.66)D ^a	10.20	196	
Total		151	24.79	230	37.76	109	17.89	70	11.49	49	8.04	609	
Dakahlia		40 (3.33)A ^a	25.80	58 (4.83)Aª	37.41	30 (2.50)B ^a	19.35	16 (1.33)Cª	10.32	11 (0.92)Cª	7.09	155	
Qaluobia		47 (3.92)B ^a	26.11	60 (5.00)Aª	33.33	38 (3.16)Cª	21.11	22 (1.83)D ^a	12.22	13 (1.08)D ^a	7.22	180	
Behera		51 (4.25)A ^a	26.42	64 (5.33)Aª	33.16	39 (3.25)B ^a	20.20	24 (2.00)C ^a	12.43	15 (1.25)Cª	7.77	193	
Giza	•	55 (4.58)Aª	26.31	68 (5.66)Aª	32.53	42 (3.50)B ^a	20.09	27 (2.25)C ^a	12.91	17 (1.42)Cª	8.13	209	
Total	Ī	193	26.18	250	33.92	149	20.21	89	12.07	56	7.59	737	
Dakahlia		46 (3.83)AB⁵	25.69	64 (5.33)A ^b	35.75	35 (2.92)B ^a	19.55	20 (1.66)C ^b	11.17	14 (1.16)Cª	7.82	179	
Qaluobia		48 (4.00)A ^{ab}	25.53	65 (5.42)A ^{ab}	34.57	39 (3.25)B ^a	20.74	22 (1.83)C ^{ab}	11.70	14 (1.16)Cª	7.44	188	
Behera		64 (5.33)Aª	26.77	78 (6.50)Aª	32.63	44 (3.66)B ^a	18.41	32 (2.66)C ^a	13.38	21 (1.75)Cª	8.78	239	
Giza		66 (5.50)AB ^a	26.61	80 (6.66)Aª	32.25	46 (3.83)B ^a	18.54	34 (2.83)B ^a	13.70	22 (1.83)C ^a	8.87	248	
Total		224	26.22	287	33.60	164	19.20	108	12.64	71	8.31	854 195	
Dakahlia		50 (4.16)AB⁵	25.64	69 (575)A⁵	35.38	38 (3.16)B⁵	19.48	22 (1.83)C ^a	11.28	16 (1.33)Cª	8.20		
Qaluobia		53 (4.42)B ^{ab}	25.11	72 (6.00)A ^{ab}	34.12	42 (3.50)C ^{ab}	19.90	25 (2.08)D ^a	11.84	19 (1.58)D ^a	9.01	211	
Behera		69 (5.75)B ^a	26.84	84 (7.00)Aª	32.68	51 (4.25)Bª	14.84	31 (2.58)Cª	12.06	22 (1.83)Cª	8.56	257	
Giza		70 (5.83)B ^a	26.02	86 (7.16)Aª	31.97	53 (4.42)B ^a	19.70	35 (2.92)BC ^a	13.01	25 (2.08)Cª	9.29	269	
Total		242	25.96	311	33.36	184	19.74	113	12.12	82	8.79	932	
General Total		810	25.86	1078	34.41	606	19.34	380	12.13	258	8.23	3132	

Table (6). Effect of stem height of Samany cultivar on infestation by red palm weevil in certain Governorates during 2003 till 2006.

Means followed by the same capital letter in a row between the different stem height in the same year while the same small letter in a column between the same stem height in the same year in the different Governorates.