Journal of Plant Protection and Pathology

Journal homepage & Available online at: www.jppp.journals.ekb.eg

Sensitivity of *Fusarium oxsporum* Isolates Collected from Strawberry Roots to QoI Fungicides Azoxystrobin and Trifloxystrobin

Samah A. Hussein; M. E. EL- Sergany ; M. Kady and M. S. Hamada*

Pesticides Department, Faculty of Agriculture, Mansoura University, Mansoura 35516, Egypt

Cross Mark

ABSTRACT



Egypt is among the top five countries in strawberry production and leads the Arab world in both production and exportation. More than five thousand hectares of land in Egypt are used to grow strawberries. Fusarium wilt in strawberries caused by Fusarium oxysporum can severely decrease production. The essential strategy to control the disease is the application of protective fungicides. Recently, the fungicides commonly used to control the disease lost their efficiency due to the emergency of resistant populations. The current study aims to detect resistance frequency to QoI fungicides azoxystrobin and trifloxystrobin in addition to finding an appropriate control strategy. 113 F. oxysporum isolates were collected from four main strawberry-producing governorates (Beheira, Ismailia, Dakahlia and Qalyubia) and subjected to bioassay assessment. The results showed that among 113 isolates collected, only 42 (37.2%) isolates were resistant to azoxystrobin while 36 (31.9%) isolates were resistant to trifloxystrobin. EC50 of azoxystrobin and trifloxystrobin were determined for a set of sensitive and resistant isolates using the mycelial growth inhibition technique. The EC₅₀ mean value for azoxystrobin-sensitive isolates was 0.0209 μ g/ml while, the EC₅₀ mean value for azoxystrobin-resistant isolates was 0.4544 μ g/ml. For trifloxystrobin, the EC₅₀ mean value for sensitive isolates was 0.0174 μ g/ml, while the EC₅₀ mean value for resistant isolates was $0.2232 \mu g/ml$. The combination of tebuconazole 50% and trifloxystrobin 25% tested with two concentrations 10 and 100 µg/ml showed high ability in the management of azoxystrobin and trifloxystrobinresistant isolates and exhibited 100% mycelial growth inhibition.

Keywords: Fusarium oxysporum, Strawberry, QoI fungicides, Fungicide Resistance, Azoxystrobin

INTRODUCTION

The rose family (Rosaceae) includes many economically important crops such as strawberries which considered one of the most economically significant crops worldwide (Chandler *et al* 2012). Egypt is the fourth-largest producer of strawberries in the world and ranked first among the Arab countries (Eissa 2015). Strawberry root rot is a serious disease in Egypt that can significantly reduce crop yields (El-Shemy *et al* 2013).

In Egypt, common fungi such as Fusarium spp, Botrytis cinerea, Alternaria spp, Aspergillus spp, Rhizoctonia solani, Phytophthora cactorum, Sclerotinia sclerotiorum, Penicillium spp. and Rhizopus stolonifera infect strawberry plants and numbers of them can cause root rots (Tarek 2004 and Aye and Matsumoto 2011). The main crops cultivated on older grounds in the Nile Valley are not in competition with this crop, because it is grown on a variety of soils, including recently reclaimed sites. Egypt export earnings increased from 188,52 thousand dollars in 2000 to roughly 73.77 million dollars in 2018 (Shehata et al 2020). Quinone outside inhibitors (QoIs) registered in Egypt by many active ingredients such as azoxystrobin, pyraclostrobin, kresoxim-methyl, and trifloxystrobin. Resistance management is indicated by the Fungicide Resistance Action Committee (FRAC) in Europe. The application of QoI fungicides is recommended to prevent or delay the emergence of resistant fungal populations in Egypt. The QoI fungicides prevent plant pathogens by blocking the pathogen's ability to produce energy by blocking the transfer of electrons at the Quinone "outside" site of the bc1 complex (complex III in the electron transport chain). The QoIs are effective against a wide variety of plant diseases,

including members of the ascomycetes, basidiomycetes, and oomycetes, three major genera of plant pathogens. Many species of fusarium developed resistance to QoI fungicides Such as F. fujikuroi and F. graminearum. Andrade et al (2022) observed that 28.05% of F. graminearum isolates collected from Rio Grande (doSul) RS and 50.01% of those collected from Paraná (PR) were less susceptible to azoxystrobin. Also, resistance to trifloxystrobin was detected in many phytopathogenic fungi, Mondino et al 2015 mentioned that 3% to 95% of Venturia inaequalis isolates were resistant to trifloxystrobin. Weber (2011) indicated that 76.8% of Botrytis cinerea isolates tested were highly resistant to trifloxystrobin. Using fungicide mixtures (the combination of two or more fungicides) considered one of the most common strategies for controlling the pathogen (Ballu et al 2021). Both empirical and modeling study results have shown the effectiveness of such methods for preventing or delaying the appearance of resistance and maintaining disease control (Brent and Hollomon 2007, Hobbelen et al 2011 and van et al 2014). In addition, resistance management is indicated by the Fungicide Resistance Action Committee (FRAC) (Anonymous, 2022). The current study's objectives are to detect the frequency of azoxystrobin and trifloxystrobin resistance in F. oxysporum isolates obtained from selected Egyptian governorates. To determine the EC₅₀ values for the resistant and sensitive isolates. Finally, to explore the effectiveness of certain fungicide mixtures as a fungicide resistance management strategy.

MATERIALS AND METHODS Isolation and identification: -

In this study, 113 *Fusarium oxysporum* isolates were obtained in 2021 from four governorates in Egypt. The selected

Samah A. Hussein et al.

governorates were Ismailia, Beheira, Dakahlia, and Qaluobia. The samples were taken from diseased strawberry plants that had symptoms of root rot. The diseased roots were cleaned, and surface sterilized for three minutes in a solution of 1% sodium hypochlorite, washed numerous times in sterilized distilled water, and then dried between two sterilized filter papers. Wet blotter-coated plates were aseptically used to transfer the sterilized root fragments. For seven days, plates were incubated at 25 °C. Fungal colonies similar to those of *Fusarium* oxysporum were sub cultured onto new PDA plates. Using the hyphal tip technique, each isolated fungus was purified (Hawker,1956). The isolated fungi were identified based on their cultural and morphological characteristics as described by Leslie and Summerell (2008) in the Mycological Research and Plant Disease Survey Department, Plant Pathology Research Institute, A.R.C., Giza, Cairo, Egypt

Table 1. shows Fungicides and Fungicides mixtures used in the present study. Name, active ingredient percentage and sources of samples are given in table

Fungicide or mixtures	Active ingredient	manufacturer					
Azoxystrobin	50% technical grade	Shanghai Heben-Eastsun Medicaments Co. Ltdchina					
Trifloxystrobin	96% technical grade	Hefei Yifeng Chemical Industry Co., Ltdchina					
Nativo	75%WG (trifloxystrobin 25 % + teubaconazole 50 %)	Bayer AG German					
Destruwwr	32.5 % SC (difenoconazole12.5% + azoxystrobin 20%)	Jiangsu Lanfeng Biochemical Co., Ltdchina					
Flins	56% sc (chlorothalonil50%+azoxystrobin6%)	shandong Heyi Biological Technology Co., Ltdchina					

Detection of fungicide resistance: -

In this experiment, discriminatory concentrations (concentration that fully inhibits mycelial growth of the sensitive isolates) of azoxystrobin and trifloxystrobin were prepared. The appropriate amount of each fungicide was dissolved in pure acetone to produce a stock solution 100 mg/ml. The discriminatory concentration 1 μ g/ml of both fungicides was prepared and used to distinguish between resistant isolates and sensitive ones. Mycelial plugs (five mm in diameter) were cut with a cork borer from the margin of a3-day-old colony of each isolate and placed upside down into the media that amended with the fungicide. The resistant isolate could grow on the modified media. While the sensitive isolates could not grow on the modified medium.

Sensitivity of Fusarium oxysporum to fungicides: -

The sensitivity to azoxystrobin was determined by the (EC_{50}) values for 18 azoxy^R and 17 azoxy^S isolates. To test resistant and sensitive isolates, technical grade azoxystrobin (50% active ingredient [a.i.]) was dissolved in 100% acetone, adjusted to a concentration of 100 mg/ml, and added to PDA to produce final concentrations at (0, 0.1, 0.5, 1, 5 and 10 µg/ml) and at (0, 0.001, 0.005, 0.01, 0.05 and 0.075 µg/ml) to test resistant and sensitive isolates, respectively.

Similarly, the sensitivity to trifloxystrobin was determined by evaluating the (EC₅₀) values for 9 trifloxy^R and 11trifloxy^S isolates that were tested in the experiment. Technical grade trifloxystrobin (96% active ingredient [a.i.] was dissolved in 100% acetone, adjusted to a concentration of 100 mg/ml, and added to PDA to produce final concentrations at (0, 0.01, 0.05, 0.1, 0.5, 1 and 5 μ g/ml) and (0, 0.001, 0.01, 0.025, 0.05 and 0.075 μ g/ml) to test resistant and sensitive isolates, respectively.

Assessment of fungicides mixtures efficacy in controlling resistant isolates: -

The efficacy of three different commercial fungicide mixtures was investigated against *F. oxysporum* by poisoned food technique. The mixtures tested were Destruwwr mixture 32.5 % SC (difenoconazole 12.5 % + azoxystrobin 20%), Flins mixture56%sc (chlorothalonil50%+azoxystrobin6%) and Nativo mixture 75%WG (trifloxystrobin 25 % +tebuconazole 50%). Appropriate amounts of each mixture were dissolved in sterilized distilled water to produce a stock solution of 100mg/ml. Final concentrations 10 and 100 µg/ml were prepared in PDA medium and added to sterilized petri dishes. Each dish was inoculated in the centre with a mycelial disc (5-mm diameter) of *F. oxysporum*. The plates were incubated at (25°C) and the inculated plates untreated controls were used for comparison. Isolates that were

able to grow on the amended PDA were designated as resistant isolates and the unable to grow designated as sensitive.

RESULTS AND DISCUSSION

Qualitative Fungicide Sensitivity Assay at Discriminatory Concentrations: -

The present sampling strategy resulted in 113 isolates from the four investigated governorates. The discriminatory concentration of 1µg/ml of azoxystrobin or trifloxystrobin allowed to identify the resistant and sensitive strains. From the screened isolates, 42(37.2%) isolates were resistant to azoxystrobin fungicide as they were able to grow on media amended with discriminatory concentration, while 71(62.8%) isolates were sensitive as they were unable to grow. The frequency distribution of resistant and sensitive isolates to the Qoi fungicide azoxystrobin (table2) indicated that 34.61% (nine out of 26) resistant isolates were detected in population of Beheria, 7.1% (one out of 14) in Ismailia, 52.17% (12 out of 23) in Qalyubia and 40.00% (20 out of 50) in Dakahlia. The present results are in harmony with those of Andrade et al (2022) who studied the response of 225 F. graminearum isolates obtained from two states in southern Brazil to azoxystrobin and the results showed that 28.05% and 50.01% of Fusarium graminearum isolates collected from Rio Grande (doSul) RS and Paraná (PR) were less susceptible, respectively. Furthermore, the abovementioned results clearly showed that the highest percentages of azoxystrobin-resistant isolates were detected in Dakahlia governorate, while the lowest was detected in Ismailia. This variation between governorates could be attributed to a high selection pressure that occurred as a result of using the fungicide extensively in the Dakahlia control programme.

Table	2.	Information	about		the sensitivity		vity	against
		azoxystrobin	of	113	Fu	sarium	oxy	sporum
		isolates collect	ed fi	nm e	trow	herry fia	de i	n Fount

Location	Year of	No. of	No	and (%)
Location	collection	isolates	azoxy ^S	azoxy ^R
Beheria	2021	26	17 (65.34)	9 (34.61)
Ismailia	2021	14	13 (92.85)	1(7.1)
Qalyubia	2021	23	11 (47.82)	12 (52.17)
Dakahlia	2021	50	30 (60.00)	20 (40.00)
Total		113	71 (62.8)	42 (37.2)
				<u></u>

azoxyS = sensitive to azoxystrobin azoxyR = resistant to azoxystrobin

As for trifloxystrobin, among the 113 isolates that were collected during this study, 36 (31.9%) could grow in media that had been modified with a discriminatory concentration of 1 μ g/ml, whereas 77 (68.1%) were sensitive to the fungicide. The frequency distribution of resistant and sensitive isolates (table 3)

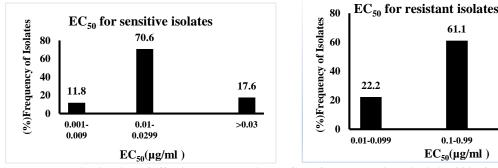
indicated that 26.9, 0, 52.2 and 34% of the isolates showed resistance in Beheira, Ismailia, Qalyubia and Dakahlia governorates, respectively. According to the earlier findings, it was clear that Qalyubia governorate had the highest percentage of trifloxystrobin-resistant isolates, whereas Ismailia governorate had the lowest percentage. This can be attributed to the high selection pressure that resulted from the extensive use of the fungicide in the control strategies in the Qalyubia governorate. Resistance to trifloxystrobin ranged between 0-52.2 % in the current study similar results found in different pathogens such as Venturia inaequalis where the incidences of trifloxystrobin resistance ranged from 3% to 95% (Mondino et al 2015). Moreover, 353 Botrytis cinerea isolates, collected from twentythree Northern German fields (highbush blueberry, strawberry, redcurrant and raspberry) and tested for sensitivity to trifloxystrobin and the results illustrated that 76.8% of the tested isolates were highly resistant Weber (2011). Moreover, Weber and Entrop (2017) determined the sensitivity of 323 Botrytis cinerea isolates obtained from visible cane lesions in twenty-two batches of long-cane raspberries. The results showed that most isolates (87.3 %) were resistant to trifloxystrobin

Table 3. Information about the sensitivity against trifloxystrobin of 113 Fusarium oxysporum isolates collected from strawberries fields in Egypt.

Location	Year of	No. of	Noand (%)		
Location	collection	isolates	tri ^s	tri ^R	
Beheria	2021	26	19 (73.07)	7 (26.92)	
Ismailia	2021	14	14 (100)	0 (0.00)	
Qalyubia	2021	23	11 (47.82)	12 (52.17)	
Dakahlia	2021	50	33 (66)	17 (34.00)	
Total		113	77 (68.1)	36 (31.9)	
triS = sensitive	to trifloxystrobin	triR = resi	stant to triflo	xystrobin	

Determination of EC50 of F.oxysporum sensitive and resistant isolates to azoxystrobin.

17 azoxy^S and 18 azoxy^R isolates obtained in the study, randomly selected, were used to determine the EC50's for azoxystrobin sensitive and resistant isolates using mycelial growth inhibition assay. The EC50 values of azoxystrobinsensitive isolates ranged from 0.001 to $>0.03 \mu g/ml$ with a mean of 0.0209 μ g/ml and the highest values EC₅₀ of isolates (70.6%) ranged from 0.01 to 0.0299µg/ml (Fig 1). The EC₅₀ values of



the isolates and ranged between 2.87 to 101.84 (table 4). the current results agreed with previous studies of Avozani et al (2014a) who determined the inhibitory concentration of 50% (IC₅₀) for conidial germination and the IC₅₀ for azoxystrobin was 0.21mg/L. Song et al (2022) studied the baseline sensitivity of F. fujikuroi to azoxystrobin (AZO). The activity of AZO against the 100 F. fujikuroi isolates was strong with EC₅₀ values of 0.822 \pm 0.285. Duan et al (2020) tested the sensitivity of thirty-two F. graminearum and F. asiaticum strains to six QoIs and the EC_{50} value of azoxystrobin ranged from 0.2739 to 1.2403 μ g mL⁻¹. Amini and Sidovich (2010) tested azoxystrobin in vitro. The median effective concentration (EC50) value of azoxystrobin was 1.56 µg/ml and the average of (EC50) values of azoxystrobin was 0.4µg/ml. In contrast, Sameer (2018) calculated the EC50 values of certain fungicides and azoxystrobin had a moderate value of 17.38 µg/ml. Table 4. Sensitivity EC50's of Fusarium oxysporum isolates

azoxystrobin-resistant isolates (Fig 1) ranged from 0.01 to > 1

 μ g/ml with a mean of 0.4544 μ g/ml. and the highest values EC₅₀

of isolates (61.1%) ranged from 0.1 to 0.99 µg/ml. RF

(Resistance Factor) values for resistant isolates differed among

collected from strawberry rot roots to azoxystrobin

Azoxystrobin EC50							
	Sensitive						
Isolate	EC50	Isolate	EC50	RF			
H27	0.0044 ± 0.0001	B21	0.0602 ± 0.0006	2.87			
E4	0.0181 ± 0.0005	D56	0.4581 ± 0.0007	21.88			
H26	0.0265 ± 0.0003	D27	0.08 ± 0.0378	3.82			
D43	0.0156 ± 0.0006	H19	0.1361 ± 0.0001	6.50			
H23	0.0268 ± 0.0003	B25	0.0904 ± 0.0003	4.32			
E1	0.0188 ± 0.0002	D41	1.3348 ± 0.0003	63.74			
H10	0.014 ± 0.0062	D21	2.1327±0.0001	101.84			
D2	0.0303 ± 0.0004	D18	0.1259 ± 0.0005	6.01			
E7	0.0073 ± 0.0006	D32	0.3065 ± 0.0002	14.64			
E2	0.0166 ± 0.0002	D20	0.1623±0.0006	7.75			
D42	0.0292 ± 0.0002	D39	0.1921 ± 0.0002	9.17			
B13	0.0151 ± 0.0001	D40	0.2248 ± 0.0001	10.73			
B29	0.0317±0.0006	B17	0.1751 ± 0.0001	8.36			
D10	0.0177 ± 0.0003	D3	0.2284 ± 0.0002	10.91			
H4	0.0143 ± 0.0001	H8	0.4497 ± 0.0003	21.47			
E6	0.0446 ± 0.0001	H1	1.7214 ± 0.0003	82.20			
H9	0.025 ± 0.0001	H22	0.0979 ± 0.0001	4.68			
		H2	0.2035 ± 0.0003	9.72			

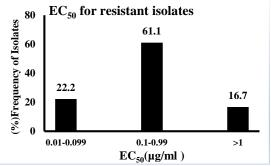


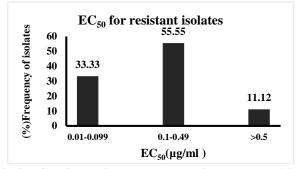
Fig. 1. Frequency distribution of effective concentration (EC₅₀) of azoxystrobin to inhibit 50% of mycelial growth.

Determination of EC50 of *f.oxysporum* sensitive and resistant isolates to trifloxystrobin

To determine the sensitivity of F.oxvsporum sensitive and resistant isolates to trifloxystrobin 11 tris and 9 tri^R isolates were randomly selected and tested using mycelial growth inhibition assay. The EC50 values of trifloxystrobin-sensitive isolates ranged from 0.001 to $> 0.03 \mu g/ml$ with a mean of 0.0174 $\mu g/ml$ and the highest values EC₅₀ of isolates (63.6%) ranged from 0.01 to 0.029 μ g/ml. While, the EC₅₀ values for resistant isolates ranged between 0.01 to >0.5 μ g/ml with a mean of 0.2232 μ g/ml. and the highest values EC_{50} of isolates (55.55%) ranged from 0.1 to 0.49ug/ml (Fig 2). RF (Resistance Factor) values for resistant isolates differed among the isolates and ranged between 3.68 to 45.99(Table 5). In harmony with our results, Avozani et al (2014b) evaluated the EC₅₀ of trifloxystrobin (QoI fungicide) against Fusarium graminearum isolates collected from wheat kernel.

Table 5. Sensitivity of *Fusarium oxysporum* isolates collected from strawberry roots to trifloxystrobin.

Trifloxystrobin EC ₅₀								
	Sensitive		Resistant					
Isolate	EC50	Isolate	EC50	RF				
H9	0.0323 ± 0.0001	H8	0.3428 ± 0.0002	19.67				
H5	0.0188 ± 0.0004	D4	0.224 ± 0.001	12.85				
D43	0.0041 ± 0.0004	B1	0.0641 ± 0.0003	3.68				
D10	0.0201 ± 0.0003	B27	0.1073 ± 0.0003	6.16				
D20	0.029 ± 0.001	H1	0.8016 ± 0.0004	45.99				
B11	0.0061 ± 0.0003	B21	0.0912 ± 0.0001	5.23				
B29	0.029 ± 0.0041	B2	0.1037 ± 0.0003	5.95				
H27	0.014 ± 0.001	B25	0.0957±0.0002	5.49				
D50	0.0068 ± 0.0003	D41	0.1784 ± 0.0005	10.24				
B13	0.0139 ± 0.0001							
D31	0.0177±0.0004							



The efficiency of some mixture of fungicides in controlling some resistant isolates: -

(Table 6) shows mycelia growth inhibition percentages resulted from using different mixtures of Qoi fungicides. The combination of tebuconazole 50% and trifloxystrobin 25% showed high ability in management of azoxystrobin and trifloxystrobin-resistant isolates where mycelial growth inhibition reach 100% when it was tested with two concentrations of 10 and 100 μ g/ml.

Table 6. Mycelial growth inhibition percentages resulted from using different mixtures to control Qoi resistant isolates.

			Fungicide mixtures						
Name		-	Destruwwr F			ins	Nativo		
of the	AZO	Tri	(azo	+dif)	(chloi	+azo)	(tri+t	ubac)	
isolates			Con	Concentrations (µg/ml)					
	1	1	10	100	10	100	10	100	
B15	21.36	36.18	52.99	71.41	57.21	81.71	100	100	
B27	16.80	31.54	49.57	69.37	55.50	77.24	100	100	
H1	20.21	28.96	44.99	65.78	52.10	71.41	100	100	
H15	15.60	26.52	43.02	61.22	51.25	75.30	100	100	
D39	22.50	24.64	38.05	60.40	52.12	72.83	100	100	
Chlor: c	hlorotha	lonil,	azo: az	oxystrobi	in, dif:	difenoc	onazol	e, tri:	
trifloyyet	ohin tul	have tak		أمل					

trifloxystrobin, tubac: tebuconazole

both In other hand. mixtures containing (difenoconazole+azoxystrobin) and a mixture containing (chlorothalonil +azoxystrobin), showed low ability. The results observed in this study were in harmony with the previous reports of Patón et al (2017) who evaluated three commercial fungicides from different chemical groups for their ability to suppress the mycelial growth of F. proliferatum in vitro. The mixture of tebuconazole 50 % + trifloxystrobin 50 % was highly effective in reducing the mycelial development of F. proliferatum. Similarly, Ponnusamy et al (2021) showed the efficacy of several fungicides against Fusarium wilt of carnation in vitro. Among the fungicides, tebuconazole 50% + trifloxystrobin 25% WG and azoxystrobin 23% EC completely inhibited (100% inhibition) the mycelial growth of the fungus in vitro therefore suggestion was made to use the mixture of fungicide tebuconazole 50% + trifloxystrobin 25% WG for controlling the wilt disease in

The results showed that the IC₅₀ value was 0.28 mg/L. moreover, Avozani *et al* (2014a) determined (IC₅₀) for trifloxystrobin against *Fusarium graminearum* isolates collected from different crops. They reported that the IC₅₀ was 1.33 mg/L.

To get the EC50 value for each isolate, the Hangzhou Reifeng Information Technology Ltd., Hangzhou, Chinadeveloped Data Processing System (DPS) program was utilized. For each isolate, the average of the EC50 values from the two trials was used in the data analysis because there was no significant difference (P>0.05) between both experiments (Hamada *et al* 2011).

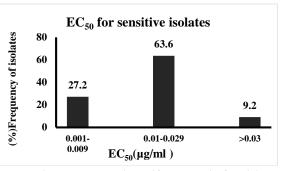


Fig. 2. EC₅₀ of *Fusarium oxysporum*-resistant and sensitive isolates which tested by using trifloxystrobin fungicide.

carnation. Also, Shankar et al (2016) evaluated the efficiency of several fungicides against the most virulent *Fusarium oxysporum f.sp. ricini* isolates *in vitro* using the poisoned food method. Among these fungicides tebuconazole + trifloxystrobin inhibited the fungal growth at 50 ppm. According to the above mentioned results one may suggest that quinone outside inhibitor fungicides with fungicides from other mode of action can be used as a strategic approach in fungicide resistance management when resistance to QoI's has been detected.

CONCLUSION AND RECOMMENDATION

Extensive usage of QOI fungicides to control fusarium root rot in strawberry caused by *Fusarium oxysporum* led to development of resistant populations. High frequencies of resistance to QOI fungicides trifloxystrobin and azoxystrobin were detected in the most of the governorates tested. 37.2% of the total isolates collected were resistant to azoxystrobin while, 31.9% of the total isolates were resistant to trifloxystrobin. In the current study, the Nativo mixture 75%WG (trifloxystrobin 25 % + teubaconazole 50 %) was the most effective fungicide mixture tested against the resistant *Eoxysporum* isolates.

REFERENCES

- Amini, J., and Sidovich, D. (2010). The effects of fungicides on *Fusarium oxysporum f. sp. lycopersici* associated with Fusarium wilt of tomato. Journal of plant protection research 50: 172–178.
- Andrade, S. M., Augusti, G. R., Paiva, G. F., Feksa, H. R., Tessmann, D. J., Machado, F. J., ... and Del Ponte, E. M. (2022). Phenotypic and molecular characterization of the resistance to azoxystrobin and pyraclostrobin in *Fusarium* graminearum populations from Brazil. Plant Pathology, 71(5):1152-1163.
- Anonymous, FRAC Code List (2022): Fungal control agents sorted by cross resistance pattern and mode of action (including coding for FRAC Groups on product labels).

- Avozani, A., Reis, E. M., and Tonin, R. B. (2014b). In vitro sensitivity reduction of *Fusarium graminearum* to DMI and QoI fungicides. Summa Phytopathologica, 40: 358-364.
- Avozani, A., Tonin, R. B., Reis, E. M., Camera, J., and Ranzi, C. (2014a). In vitro sensitivity of *Fusarium graminearum* isolates to fungicides. Summa Phytopathologica, 40:231-247.
- Aye, S. S. and Matsumoto, M. (2011). Effect of some plant extract on *Rhizoctonia ssp.* And *Sclerotium hydrophilum*. J. of Medicinal Plants Res. Vol. 5(16): pp. 3751-3757
- Ballu, A., Deredec, A., Walker, A. S., and Carpentier, F. (2021). Are efficient-dose mixtures a solution to reduce fungicide load and delay evolution of resistance? An experimental evolutionary approach. Microorganisms, 9(11): 2324.
- Brent, K.J. and Hollomon, D.W. (2007) Fungicide Resistance in Crop Pathogens: How Can It Be Managed? FRAC Monograph; GIFAP: Brussels, Belgium; ISBN 90-72398-07-6.
- Chandler, C. K., Folta, K., Dale, A., Whitaker, V. M., and Herrington, M. (2012). Strawberry. Fruit breeding: 305-325.
- Duan, Y., Lu, F., Zhou, Z., Zhao, H., Zhang, J., Mao, Y., ... and Zhou, M. (2020). Quinone outside inhibitors affect DON biosynthesis, mitochondrial structure and toxisome formation in *Fusarium graminearum*. Journal of Hazardous Materials, 398:122908.
- Eissa M.F. and Abd-Elgawad M.M. (2015) Nematophagous bacteria as biocontrol agents of phytonematodes. In: Askary TH, Martinelli PRP (eds) Biocontrol agents of phytonematodes. CAB International, Wallingford, pp 217–243
- El-Shemy AA, Khafagy YS and Al-Genteery AMM (2013) Cultivation and production of strawberry. Techn issue no. 9/2013, General Directorate of Agricultural Culture, Egyptian Ministry of agriculture, Giza, 135 p. (in Arabic).
- Hamada, M.; Yin, Y. and Zhonghua, M. (2011) Sensitivity to iprodione, difenoconazole and fludioxonil of *Rhizoctonia cerealis* isolates collected from wheat in China. Crop Protec., 30: 1028-1033.
- Hawker, L.E. (1956). Physiology of Fungi. Univ. of London Press, Ltd, War-Witch Square, London, 452 pp.
- Hobbelen, P.H.F.; Paveley, N.D. and van den Bosch, F. (2011) Delaying Selection for Fungicide Insensitivity by Mixing Fungicides at a Low and High Risk of Resistance Development: A Modeling Analysis. Phytopathology 101: 1224–1233.

- Leslie, J. F., & Summerell, B. A. (2008). The Fusarium laboratory manual. 388 pp John Wiley & Sons.
- Mondino, P., Casanova, L., Celio, A., Bentancur, O., Leoni, C., and Alaniz, S. (2015). Sensitivity of *V. Inaequalis* to trifloxystrobin and difenoconazole in uruguay. J. Phytopathol. 163: 1–10. doi: 10.1111/jph.12274.
- Patón, L. G., Marrero, M. D. R., and Llamas, D. P. (2017). In vitro and field efficacy of three fungicides against *Fusarium bulb* rot of garlic. European Journal of Plant Pathology, 148:321-328.
- Ponnusamy, R., Pasuvaraji, A., Suppaiah, R., and Sundaresan, S. (2021). Molecular characterization of *Fusarium* oxysporum f. sp. dianthi and evaluation of fungicides against Fusarium wilt of carnation under protected cultivation. Indian Journal of Experimental Biology (IJEB), 59(11):770-775.
- Sameer, W. M. (2018). Control of the root rot diseases of wheat using fungicides alone and in combinations with selenium. Al-Azhar Bulletin of Science, 29(2-C):27-37.
- Shankar, V. G., Priya, M. N., and Shanker, A. S. (2016). In vitro evaluation of fungicides and bio-control agents against *Fusarium oxysporum f. Sp. ricini*. Progressive Research Journal. 11: 4775-4779.
- Shehata, H., Soliman, M. A., and Ewis, D. M. (2020). An Analytical Study of Strawberry Crop in Egypt. Assiut J. Agric. Sci., 51 (3):115-126
- Song, Y., Chen, X., Sun, J., Bai, Y., Jin, L., Lin, Y., ... and Chen, Y. (2022). In Vitro Determination of Sensitivity of *Fusarium fujikuroi* to Fungicide Azoxystrobin and Investigation of Resistance Mechanism. Journal of Agricultural and Food Chemistry, 70(31):9760-9768.
- Tarek, S.S.S. (2004). Integrated control for minimizing postharvest diseases of strawberry. MSc. Thesis, Fac. of Agric., Ain Shams Univ. 165pp.
- Van den Bosch, F.; Oliver, R.; van den Berg, F. and Paveley, N (2014) Governing Principles Can Guide Fungicide-Resistance Management Tactics. Annu. Rev. Phytopathol., 52:175–195.
- Weber, R. W. (2011). Resistance of *Botrytis cinerea* to multiple fungicides in Northern German small-fruit production. Plant Disease, 95(10):1263-1269.
- Weber, R. W., and Entrop, A. P. (2017). Recovery of Botrytis strains with multiple fungicide resistance from raspberry nursery plants. European Journal of Plant Pathology, 147(4): 933-936.

حساسية عزلات الفيوزاريوم اوكسسبوريوم التي تم تجميعها من الفراولة لمبيدات من مجموعه الQOI (الازوكسي استروبين والتراي فلوكسي استروبين)

سماح عبدالهادى حسين ، محمد ابراهيم السرجانى، محمد محمد ابراهيم قاضى و محمد صبحى حماده

قسم المبيدات- كلية الزراعة – جامعة المنصورة

الملخص

تعد مصر من بين الدول الخمسة الاولي علميا في إنتاج الفراولة وتتصدر الدول العربية في كل من الإنتاج والتصدير.2526هكتار من الأراضي في مصر تستخدم لزراعه الفراولة يعتبر فطر الفيوزاريوم أحد الفطريات التي تسبب اعفان الجنور في الفراولة ويؤدي الي تقليل الإنتاج بشده. الاستر انتجبة الأساسية لمكافحه الامراض الفطريه هي تطبيق المبيدات الفطريه الوقائيه لكن في الاونه الاخير هفتت معظم مبيدات الفطريات المستخدمه قدرتها في السيطره على الامراض بسبب ظهور السلالات المقاومه. في هذه الدراسه تم عزل والتعرف على 113 عزله لفطر الفيوزاريوم أوكسسبوريوم حيث تم تجميعها من 4 محلفظات في مصر و هي الدقيليه، الإسماعيلية، البحيره و القلبوبيه. في هذه الدراسه تم عزل والتعرف على 113 عزله لفطر الفيوزاريوم أوكسسبوريوم حيث تم تجميعها من 4 محلفظات في مصر و هي الدقيليه، الإسماعيلية، البحيره و القلبوبيه. في هذه الدراسه تم استخدام عدد من مبيدات ال QoI لاختبار كفلتها ضد عز لات الفيوزاريوم, واوضحت النتائج ان37.2%من العزلات مقلومه للزوكسي استروبين و 3.1%من العزلات مقلومه الماروبين بتم اختيار عدد من العزلات الحساسه و المقلومة لكلا من المبيدان لتقدير قيمه ال 20.5%من العزلات مقلومه باستخدام طريقه تثبيط النمو المي اليوريون يقوكسي استروبين بتم اختيار عدد من العزلات الحساسه و المقلومة لكلا من المبيدان لتقدير قيمه ال 20.5%من العزلات مقلوم ماليوريين و 2.1%من العز لات الحساسه للاز وكسي استروبين 20.00% الغرلات الماليوم الوضحت النتائج و فل عليور معسو استروبين نقد العنه اليومي فكان متوسط قيمه ال 20.5 عدد من العز لات الحساسه و المقلومه لكلا من المبيدان لتقدين استروبين فكان متوسط قيمه ال 25.5 للاز وكسي استروبين 2000.00 العزلات المقلومة الموري من معرفي ماليورين 20.50 للعزلات الحساسة التر اي فلوكسي استروبين مالغرلات المقلومه 20.20.20 يعترلات المقلومة الذري القدر و فلوكسي استروبين فكان متوسط قيمه ال 20.50 لعز المخاليط واثبت مخلوط المولومه 20.20.20 يعتر لات المقلومة 2.40 المنور المولي و علور عن المقلومة. (التر اي فلوكسي استروبين +و التيوباكونازول) كاه المياه في السيطره على المقلومة.