### **Journal of Plant Protection and Pathology**

Journal homepage & Available online at: www.jppp.journals.ekb.eg

### Fertility Table and Thermal Requirements for the Development of Callosobruchus maculatus (F) Reared on Different Legume Seeds

Rashed, A. A.; M. E. Ragab; Seham Z. A. Ahmed\*; and A. I. Abd El-Kareim

Economic Entomology Department Faculty of Agriculture, Mansoura University

#### **ABSTRACT**



This research aimed to evaluate the effect of different constant temperatures and host grain species (cowpea, chickpea, and horse bean) on fertility table parameters, the developmental stages duration, and accumulated thermal units required for development of *Callosobruchus maculatus*. Data arranged in fertility tables indicated that the intrinsic rate of increase (r<sub>m</sub>) of *C. maculatus* reared on cowpea was higher (0.062, 0.109 and 0.126) than those reared on chickpea (0.061, 0.046, and 0.112) or horse bean (0.062, 0.076 and 0.084 females/female/day) at 25, 30 and 35°C, respectively. There was an inverse relationship between the generation time and temperature degrees, *C. maculatus* reared on cowpea exhibited the shortest duration of generation in comparison with those reared on chickpea or horse bean at 25, 30 and 35°C, respectively. The eggs produced from *C. maculatus* females raised on cowpea significantly hatched early compared to females raised on chickpea or horse bean and chickpea. With respect to larval and pupal stages, as well as pre-oviposition period, the cowpea followed by chickpea was suitable for the development of larval and pupal stages in comparison with horse bean at all temperature degrees. The average accumulated thermal units required for development of eggs deposited by females raised on cowpea, chickpea, and horse bean was 82.87, 104.10 and 101.45 degree-days, respectively. While, thermal units required for larval-pupal, pre-oviposition period, and completion one generation raised on cowpea, chickpea, and horse bean was (304.88, 436.65, and 452.58DDs), (4.34, 5.64, and 8.15 DDS) and (385.91, 524.68, and555.82DDS), respectively.

Keywords: Fertility table, thermal requirements, Callosobruchus maculatus.

#### INTRODUCTION

Legume grains are considered the most important grains used as human food and animal feed in Egypt. The importance of legume grains as food is well known. Such importance is due to their high protein content, which reaches 20.25% in most dry legumes. This is characterized as a complete protein compared with those of other grains. The legume crops include several species, including cowpea (Vigna unguiculata L.), navy bean (Phaseolus vulgaris. L), soybean (Glycine max L.), horse bean (Vicia faba L.), and chickpeas (Cicer arietinum. L) that are a source of protein and food for many people (Singh et al., 2013, and El-Ghamery et al., 2021). According to (FAO 2012) approximately 870 million human beings withinside the globe is undernourished because of insufficient consumption of proteins, vitamins, and minerals in their diets. Stored grain infestation with insects causes economic damage and deteriorates the quality of food grains and food products (Trivedi et al., 2018). Callosobruchus maculatus is considered the most important pest attacking several legumes stored grains (Magagula and Maina, 2012; Uddin and Adesiyun, 2012 and Osman et al., 2015). C. maculatus can cause a potential loss in legumes ranging from 12 to 30% (FAO, 1994), The chrysomelid beetles, C. maculatus, females showed different degrees of egg-laying preference on the legume grains (Swella & Mushobozy, 2009 and Abd E-l Kareim et al., 2023). For the success of integrated pest management control, the intrinsic rate of natural increase (r<sub>m</sub>) is an important parameter in inductive strategic and management for insect pest populations (Abd E-l Kareim et al., 2010 and 2018). Thermal

conditions are the key environmental element that has profound and complex consequences on ecological and biological processes of C. maculatus (Ouedraogo et al., 1996; Huey& Berrigan, 2001; and Anandamay, 2012). In recent years, a lot of interest has been received in heat treatments as a means of disinfecting storage products, and this method is expected to continue to reduce insecticide usage (Mahroof et al., 2003; Roesli et al., 2003). Information concerning fertility table parameter and thermal units required for development of insects could be useful to predict how fast the population could develop and give an idea of its population size on the different host plant (Abd El-1 Kareim et al., 2010). Therefore, the present work aims to focus on some biological information for C. maculatus reared on some legume seeds at different temperature degrees by constructing life and fertility tables, and to estimate its thermal units in degree-days (DDs) required for the development to be used through forecasting system to establish an IPM program.

#### MATERIALS AND METHODS

The present investigation was carried out in the laboratory of Economic Entomology Department, Faculty of Agriculture, Mansoura University, Mansoura, Egypt.

#### 1.Insect and seed legume sources:

laboratory cultures of *Callosobruchus maculatus* (F.) (Coleoptera: chrysomelidae) were established from the naturally infected cowpea seeds and reared separately on cowpea, *Vigna unguiculata*; chickpea, *Cicer arietinum*; and horse been, *Vicia faba* for several generations (within 2021) in an incubator maintained at  $30 \pm 2$  °C to become a homogenous

\* Corresponding author. E-mail address: sehamzienhom@mans.edu.eg DOI: 10.21608/jppp.2024.256844.1197 strain. The legume seeds of each species used in the bioassays were purchased from grocery stores in Mansoura, Egypt.

## 2. Estimate the effect of different temperatures and legume seed species on fertility table parameters of *C. maculatus*.

To study the fecundity table of cowpea beetle on the legume seeds (cowpea, chickpea, and horse bean) under constant temperatures (25±2, 30±2, and 35±2 °C), an initial population of C. maculatus was started as 100 eggs/ grain species for each temperature degree. Eggs were placed in glass vials (10 eggs/vial) by using a lens with 10X magnification. The daily numbers of dead eggs were recorded, and the incubation periods were calculated. Then, the resulting larvae inside the seeds were investigated daily until adult emergence and the number of emerged adults was recorded. To construct age-specific fertility table of cowpea beetle, a sample of thirty pairs (male and female) of the newly emerged adults were used for each host seed (ten pair/temperature degree). Each pair was confined with four seeds of the host in a glass test tube for oviposition. The daily number of eggs that were laid for each female was recorded with the change of the seeds and soon until the death of the adults.

### Age-specific fertility table constructed with the following: x: Actual female age (time from egg stage).

 $^{10}$ x. The number of females born per female at each age (sex ratio 1:1).  $L_{\rm x}$ : Represents the fraction surviving of females of an initial population of one.

The parameters, net reproductive rate (Ro), mean generation time (T) and the intrinsic rate of increase  $(r_m)$  were calculated according to Southwood (1978) as follow:

### $R_o = \sum L_x m_x$ , $T = \sum x (Lx mx) / Ro$ and $r_m = In (Ro) / T$ . 3. Estimate the thermal units required for development of *C. maculatus*:

Mated females (2-day old) that emerged from a fresh culture were used for egg-laying on different legume seeds. Eggs laid on cowpea, horse bean, and chickpea on the same day were placed in glass vials, and ten replicates of (10 eggs/vial) were used for each tested temperature degree (25, 30, and 35 °C). Observations were made daily to record the time of hatchability. All the *C. maculatus* stages were kept under three constant temperatures to determine the rate of development. The tubes were checked daily until adult emergence. According to (Campbell *et al.*, 1974), the relationship between temperatures and the average rate of development for each stage and generation under the tested temperature was determined using linear regression. The minimum growth threshold (T<sub>0</sub>) was determined. The thermal units (degree- days) required to complete the development of

each stage were calculated according to (Campbell *et al.*, 1974) from the following equation.

$$DD = d(T - t_0),$$

Where:

DD: thermal units (day-degree).

T = Temperature in degree centigrade.

 $t_0$  = Temperature threshold of development, in degrees, centigrade.

d = Developmental duration of a given developmental stage.

Statistical analysis was fulfilled by using one-way ANOVA.

#### RESULTS AND DISCUSSION

# 1.Life and fertility table parameters for *C. maculatus* on cowpea, chickpea, and horse bean at certain temperature degrees.

Life and fertility table analysis were conducted for C. maculatus reared on cowpea, horse bean and chickpea seeds based on an initial cohort of 100 egg per each host at three constant temperatures (25, 30, and 35°C). The calculated fertility table parameters for C. maculatus reared under previously mentioned laboratory conditions are net reproductive rate ( $R_o$ ), generation (G.T), and intrinsic rate of increase ( $r_m$ ). Based on data in tables (1, 2, and 3) and illustrated in figure (1), this shows that:

#### Fertility table parameters on cowpea:

Data arranged in tables (1, 2, and 3) and figure (1) indicated that the net reproductive rate  $(R_o)$  of C. maculatus reared on cowpea was 9.075, 15.28 and 12.42 female's offspring / female parent at 25, 30 and 35°C, respectively. It appears from the previous results that the highest  $(R_o)$  was 15.28 female / female at 30 °C and the lowest was 9.075 females/ female at 25°C. It is evident that the cowpea beetle preferred the zone of temperature ranged between 30 and 35°C. The duration of one generation of C. maculatus lasted about 35.43, 24.82, and 19.92 days at 25, 30 and 35°C, respectively. The generation time at 25 °C is approximately twice that at 35 °C. The values of intrinsic rate of increase  $(r_m)$  were 0.062, 0.109 and 0.126 females/female/day, respectively. The highest  $r_m$  value (0.126) at 35°C was approximately twice higher than pest individuals reared on 25°C.

#### Fertility table parameters on chickpea:

As seen in tables (1,2 and 3) and figure (1) the net reproductive rate  $(R_o)$  was 10.50, 7.99, and 12.75 female's offspring / female parent at 25, 30 and 35°C, respectively. It appears from the previous results that the highest  $(R_o)$  was 12.75 female / female at 35°C and the lowest was 7.99 females/ female at 30°C.

Table 1. Fertility table parameters of *C. maculatus* reared on cowpea, chickpea, and horse bean at 25°C.

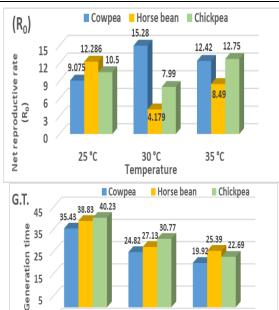
Cowpea				Chickpea				Horse bean			
X	Lx	mx	Lx mx	X	Lx	mx	Lx mx	X	Lx	mx	Lx mx
0	Iı	nmature stag	es								
32	0.22	0	0	0	I	mmature stag	es	0	T.,		
33	0.22	10.47	2.30					0	III	nmature sta	ges
34	0.22	7.68	1.69	36	0.38	0	0	_			
35	0.22	6.69	1.47	37	0.38	7.69	2.92	38	0.66	0	0
36	0.22	5.11	1.12	38	0.38	6.48	2.46	39	0.66	7.99	5.273
37	0.22	4.01	0.88	39	0.38	5.31	2.018	40	0.66	4.51	2.977
38	0.198	2.45	0.49	40	0.342	3.198	1.094	41	0.462	2.07	.956
39	0.198	2.84	0.56	41	0.304	2.63	.799	42	0.462	3.78	1.75
40	0.154	1.66	0.26	42	0.266	2.45	.652	43	0.264	1.29	.341
41	0.132	.193	0.025	43	0.152	3.32	.505	44	0.132	2.34	.309
42	0.11	1.17	0.13	44	.038	1.1	.042	45	0.132	0	0
43	0.088	1.74	0.15	45	.038	0	0	45	0	0	0

Table 2. Fertility table parameters of C. maculatus reared on cowpea, chickpea, and horse bean at 30°C.

Cowpea					Chi	ickpea			Horse bean		
X	Lx	mx	Lx mx	X	Lx	mx	Lx mx	X	Lx	mx	Lx mx
0	In	ımature st	ages								
23	0.60	0.0	0.0	0	Im	mature sta	ges				
24	0.60	12.6	7.56				_	0	In	nmature sta	iges
25	0.60	6.65	3.99	25	0.42	0.0	0.0				
26	0.54	5.0	2.7	26	0.42	9.2	3.86				
27	0.42	2.35	0.99	27	0.42	4.4	1.85	29	0.40	0.0	0.0
28	0.02	1.0	0.02	28	0.42	2.4	1.008	30	0.40	4.82	1.928
29	0.01	1.25	0.013	29	0.378	.92	.348	31	0.36	4.01	1.444
30	0.005	1.5	0.008	30	0.168	1.92	.323	32	0.32	2.09	.669
31	0.005	0	0	31	0.084	7.1	.596	33	0.24	.58	.139
32	0	0	0	32	0.01	0.0	0.0	34	0.12	0.0	0.0

Table 3. Fertility table parameters of C. maculatus reared on cowpea, chickpea, and horse bean at 35°C.

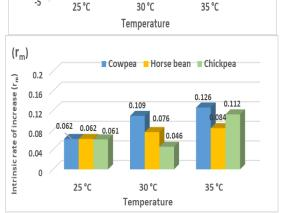
Cowpea	pea Chickpea Horse bean										
X	Lx	mx	Lx mx	X	Lx	mx	Lx mx	X	Lx	mx	Lx mx
0	Immature stages			0	Immature stages			0	Immature stages		
18	0.41	0.0	0.0	21	0.62	0	0	23	0.45	0.0	0.0
19	0.41	14.49	5.94	22	0.62	9.69	6.01	24	0.45	5.16	2.322
20	0.369	9.5	3.51	23	0.56	8.87	4.97	25	0.405	6.14	2.487
21	0.328	4.49	1.47	24	0.496	2.98	1.48	26	0.36	5.98	2.153
22	0.246	4.78	1.18	25	0.248	1.04	.258	27	0.36	3.14	1.130
23	0.205	.52	0.11	26	0.062	.524	.0325	28	0.135	2.79	0.377
24	0.082	2.6	0.21	27	0.062	0.0	0.0	29	0.045	0.465	0.0209
25	0.041	0.0	0.0	28	0	0	0	30	0.045	0	0
26	0.041	0.0	0.0	29	0	0	0	31	0	0	0



15

5

-5



Certain fertility tables parameters (net reproductive rate (R0), intrinsic rate of increase (rm) and the generation time) of cowpea beetle reared on cowpea, horse bean and chickpea at different. constant temperature (25, 30, and 35oC.

It is evident that the cowpea beetle preferred the zone of temperature ranged between 25 and 35°C. The duration of one generation of *C. maculatus* as shown in figure (1) lasted about 40.23, 30.77 and 22.69 days at 25, 30 and 35°C, respectively. The generation time at 25 °C is approximately twice that at 35 °C. The intrinsic rate of increase (r<sub>m</sub>) was 0.061, 0.046, and 0.112 females/female/day at 25, 30 and 35°C, respectively. As shown in Figure (1) the highest value (0.112) at 35°C was approximately twice as high than pest individuals reared on 30°C.

#### Fertility table parameters on horse bean:

With respect to C. maculatus reared on horse bean, the net reproductive rate  $(R_0)$  was 12.286. 4.179 and 8.49 female's offspring / female parent at 25, 30 and 35°C, respectively (Figure, 1). It appears from the previous results that there was an inverse relationship between the net reproductive rate and temperature degrees, whereas the highest value (12.286) at 25°C was approximately one and half higher than pest individuals reared on (8.49) 35°C. It is evident that the reproductive potential of pests preferred the temperature of 25°C. The duration of C. maculatus generation reared on horse bean as shown in figure (1) was the longest one in comparison with those reared on cowpea or chickpea. The generation time lasted about 38.83, 27.13, and 25.39 days at 25, 30 and 35°C, respectively. So, there was an inverse relationship between the generation time and temperature degrees, whereas the highest value was (38.83) at 25°C and the shortest one (25.39 days) at 25°C. On contrary, the highest value of intrinsic rate of increase (r<sub>m</sub>) was (0.084) at 35°C and the lowest one (0.062 females/female/day) at 25°C.

#### Discussion

The obtained data revealed that cowpea beetle showed different fertility tables parameters (net reproductive rate, intrinsic rate of increase and the generation time) in their responses to legume seed species and temperature degrees. The obtained results obviously indicated that the highest net reproductive rate (R0) was obtained (15.28 females/ female) at 30 °C when C. maculatus fed on cowpea and the lowest rate (4.179 females/female) at 30 °C when C. maculatus fed

on horse been seeds. At 35 °C, C. maculatus fed on cowpea exhibited the highest intrinsic rate of increase (0.126 females/ female/day). These parameters were markedly reduced when the pest fed on chickpea and horse bean. These results agree with those of Anandamay (2012) that fecundity of C. maculatus was higher when reared at 30°C than those reared at 20, 25, and 35°C. Similar results were obtained by (Borude et al., 2012) that C. chienesis exhibited different net reproductive rate and intrinsic rate of increase in response to the host. The present study revealed that the generation time from embryonic development to adult emergence of C. maculatus reared on cowpea, chickpea or horse bean was shortest at 35°C and longest at 25°C; whereas cowpea fed insects had a faster generation time at 35°C. These results agree with those of Anandamay (2012) that the developmental time from egg hatching to adult emergence of C. maculatus exhibited a positive correlation with temperature ranging from 20 to 35°C.

# 2.Thermal units' requirements for development of *C. maculatus* reared on legume seeds (cowpea, horse bean and chickpea).

The influence of different constant temperatures (25, 30 and 35  $^{\circ}$ C) and host seed species (cowpea, chickpea, and horse bean) on the duration of each developmental stage of *C. maculatus* as well as on thermal units required to complete the development was estimated.

### On the duration of each developmental stage of *C. maculatus*.

The egg stage (Embryonic development): Data represented in table (4) showed that the incubation period as affected by both temperature and host seed species. With respect to the effect of temperature, the time required to complete embryogenesis of the cowpea beetle gradually decreased as the temperature increased from 25 to 35 °C. At 35 °C, the incubation period was  $4.06 \pm 0.4$ ,  $5.03 \pm 0.5$ , and  $4.96 \pm 0.35$ days on cowpea, chickpea, and horse bean, respectively. Whilst the longest incubation periods (7.96  $\pm$  0.6, 9.86 $\pm$  0.35, and 9.76 ±0.5 days) were recorded at 25 °C on cowpea, chickpea, and horse bean, respectively. The incubation periods at 30, and 35 °C were significantly shorter than those at 25 °C. As seen in table (4) the obtained results revealed that the eggs produced from females raised on cowpea significantly hatched early compared to eggs of females raised on chickpea or horse bean. So, embryonic development is associated with the seed species that raised the female.

larva- pupal stages: A negative relation seems to exist between temperature and the developmental time of the larvapupal stages. The average C. maculatus (Larval + Pupal) stage durations varied from (23.3±1.58, 24.8±1.05, and 27.43±0.55 days) at 25°C to (13.2±0.44, 15.83±1.2, and 17.23±0.75 days) at 35°C on cowpea, chickpea, and horse bean seed, respectively. While the developmental periods of C. maculatus (Larval + Pupal) stage on all tested seeds occupied a middle rank at 30°C (Table,4). Regarding the effect of host seeds, the results illustrated that cowpea followed by chickpea was suitable for the development of larval-pupal stages in comparison with horse bean at all temperature degrees. As seen in table (4) the developmental duration of the larvae and pupal stages reared on horse beans was significantly longer (27.43±0.55, 20.83±0.76, and  $17.23\pm0.75$  days) than those reared on cowpea (23.3 $\pm1.58$ , 16.5±0.44, and 13.2±0.44) or chickpea (24.8±1.05, 19±0.2, and 15.83±1.2 days) at 25, 30, and 35 °C, respectively.

**Pre-oviposition period:** Data in table (4) indicated that there was an inverse relationship between the pre-oviposition period and temperature degrees. The pre-oviposition periods on the cowpea, chickpea and horse bean were (0.96±0.028,  $0.49 \pm 0.013$  and  $0.30\pm ., 013$ ),  $(1.07 \pm 0.03, 0.58 \pm 0.02)$  and  $0.37 \pm 0.028$ ) and  $(1.17\pm0.03, 0.66\pm0.02)$  and  $0.48\pm0.02$ ) at 25, 30 and 35°C, respectively. Statistical analysis of the obtained data showed that there were significant differences between the values of pre-oviposition periods at 25, 30, and 35°C. Also, there were significant differences between the pre-oviposition periods of C. maculatus females reared on cowpea, chickpea, and horse bean. The pre-oviposition periods reared on the cowpea (were significantly shorter than those reared on chickpea or horse bean. It is revealed that the mean time required for maturation of the ovary and starting egg lying is associated with the supply of host seeds.

Table 4. Average developmental periods of different stages (eggs, larval-pupal stage, pre-oviposition, and developmental duration of generation) for cowpea beetle reared on certain host seeds (cowpea; chickpea; and horse bean) at certain temperature degrees.

1101	be bean	) at cer a	iii cemper	atar c ac	grees.
Developmental stages	Temp.	Cowpea	Chickpea	Horse bean	L.S.D (p= 5%)
The incubation	25	$7.96 \pm 0.6$	9.86±0.35	9.76±0.5	1.33
	30	$5.90 \pm 0.4$	$55 \pm 0.55$	8.13±0.45	0.942
period (days)	35	$4.06 \pm 0.4$	$5.03\pm0.5$	4.96±0.35	0.941
L.S.D (p= 1%)	=	2.01	1.43	1.43	
I1	25	233±158	24.8±1.05	27.43±0.55	1.99
Larval-pupal	30	165±0.44	19±02	20.83±0.76	1.33
stage	35	13.2±0.44	15.83±1.2	17.23±0.75	1.489
L.S.D (p= 1%)		2.47	2.669	2.256	
D::::4:	25	0.96±0.028	1.07±0.03	1.17±0.03	0.051
Pre-oviposition	30	0.49±0.013	$0.58 \pm 0.02$	0.66±0.02	0.069
period	35	030±0.013	037±0.028	0.48±0.02	0.067
L.S.D (p= 1%)		0.05	0.066	0.057	
Developmental	25	32.22	35.73	38.36	2.20
duration of	30	22.89	25.08	29.62	1.489
generation	35	17.56	21.23	22.67	2.21
L.S.D (p= 1%)		3.77	2.85	1.88	

Total developmental periods (Generation): The mean duration of generation at different temperatures was calculated as the total mean duration of the total developmental periods (i.e., eggs, larva, pupa, and preoviposition periods). The obtained data in table (4) showed that the total developmental period of *C. maculatus* reared on cowpea, chickpea, and horse bean averaged (32.22, 22.89 and 17.56), (35.73, 25.08, and 21.23) and (38.36, 29.62, and 22.67 days) at 25, 30 and 35 °C, respectively. There was a negative relationship between the generation longevity of C. maculatus and all tested temperature degrees. The shortest generation period was recorded at 35 °C, whilst the longest was obtained at 25 °C. Statistical analysis referred to that there are significant differences between the mean of generation longevity at 25°C and corresponding ones at 30 and 35°C. In general, as shown in table (4), the generation period of C. maculatus when reared at 25 °C needed more than 40% of the time in comparison with those reared at 35 °C on all tested seeds. With respect to the effect of legume seeds on C. maculatus generation period, the longest period was recorded

on horse beans, while the shortest one was obtained on cowpea seeds. The analysis of variance revealed the presence of significant differences between the generation periods and the tested legume seeds.

## On the developmental threshold $(t_0)$ and the average of thermal units in degree-days (DDs) required for the development of C. maculatus.

The developmental threshold (t<sub>0</sub>) and the average thermal units required for the completion of development of the different developmental stages of C. maculatus reared on the tested legume seeds are summarized in table (5) and Figure (2). **Embryonic development**: The calculated developmental threshold (t<sub>0</sub>) for embryonic development was 15.04, 13.5, and 15.63 for eggs deposited by females raised on cowpea, chickpea, and horse bean, respectively. Regarding the average of thermal units in degree-days (DDs) required for the completion of the development of the egg stage on the different legume grains. They were 82.87, 104.10, and 101.45DDs on cowpea, chickpea, and horse bean, respectively. The obtained results revealed that the eggs produced from females raised on cowpea required low thermal units (82.87) compared to eggs of females raised on chickpea (104.10) or horse bean (101.45 DDs). So, thermal units are associated with the supply of the host that raised the female. The heat requirements for embryonic development vary according to the type of nutrition of the females.

**Larval-pupal stages:** The developmental threshold (t<sub>0</sub>) for larval-pupal stages was 11.79, 7.28, and 7.91, on cowpea, chickpea, and horse bean, respectively. The average thermal units were 304.88, 436.65, and 452.58DDs, when *C. maculatus* larvae reared on cowpea, chickpea, and horse bean, respectively. The obtained results revealed that *C. maculatus* larvae reared on cowpea required lower thermal units in comparison with those reared on chickpea or horse bean.

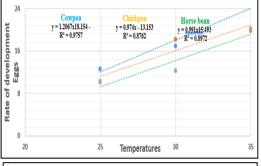
**Pre-oviposition period:** The lower threshold of pre-oviposition development (t<sub>0</sub>) was 20,67, 19.89 and 17.92, on cowpea, chickpea, and horse bean, respectively (Table, 5). Regarding the developmental thresholds, the data obviously cleared that, the raising of temperature accelerated the rate of development of the female ovary and reached faster maturation. The average thermal units required for the completion of pre-oviposition periods in the tested legume grains are summarized in table (5). The average thermal units were 4.34. 5.64 and 8.15 DDs, when *C. maculatus* was reared on cowpea, chickpea, and horse bean, respectively. The obtained results revealed that the pre-oviposition period of *C. maculatus* females reared on cowpea required lower thermal units in comparison with those reared-on chickpea or horse bean.

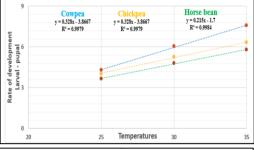
#### **Generation development:**

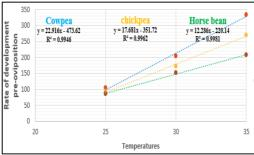
Data represented in table (5) cleared that the lower threshold of the generation development (t<sub>0</sub>) was 13.06, 9.93 and 10.74 °C on cowpea, chickpea, and horse bean, respectively. The average thermal units required for the completion of generation periods were 385.91, 524.68, and 555.82DDs, when *C. maculatus* was reared on cowpea, chickpea, and horse bean, respectively. The obtained results revealed that the generation period of *C. maculatus* reared on cowpea required lower thermal units in comparison with those reared-on chickpea or horse bean. So, thermal units required for the completion of generation are associated with the host seed species.

Table 5. Developmental threshold and thermal units required for developmental stages of cowpea beetle reared on cowpea; chickpea; and horse bean at different temperature degrees.

bean at affective temperature degrees.								
Developmental stages	development threshold (to) and Av. thermal units.	Cowpea	Chickpea	Horse bean				
Incubation	t <sub>0</sub>	15.04	13.5	15.63				
period	Av. thermal units (DDs)	82.87	104.10	101.45				
Larval-pupal	t <sub>0</sub>	11.79	7.28	7.91				
stage	Av. thermal units (DDs)	304.88	436.65	452.58				
Pre-oviposition	to	20.67	19.89	17.92				
period	Av. thermal units (DDs)	4.34	5.64	8.15				
Developmental	t <sub>0</sub>	13.06	9.93	10.74				
duration of generation	Av. thermal units (DDs)	385.91	524.68	555.82				







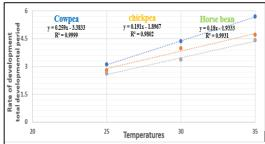


Figure 2.The regression line of the relation between the rate of development of cowpea beetle developmental stages (eggs, larval- pupal, pre-oviposition and total developmental period) reared on cowpea, chickpea, and horse bean) at different constant temperatures.

#### Discussion

The developmental time from development to pre-oviposition period of C. maculatus reared on all tested legume seeds was shortest at 35°C and longest at 25°C. The results are going in line with the findings of Lale and Vidal (2002). They reported that progeny development in C. maculatus reared on bambara groundnut (Vigna subterranea) seeds were optimal at 35°C. Similar conclusions was reported by Anandamay (2012) that the developmental time from egg hatching to adult emergence of C. maculatus reared on grass pea seeds was shortest at 30°C and longest at 25°C. These results agree with previous results from Mobarakian et al., (2014) that the pre-imaginal developmental time of cowpea weevil, C. maculatus reared on chickpea decreased with increasing temperature from 15° C to 35°. The obtained results cleared that the embryonic developmental period. of C. maculatus varied according to temperature. Kutcherov (2020) demonstrated that the embryonic developmental period of C. maculatus from early cleavages up to hatching varied according to temperature, whereas the shortest period was 3.63 days at 31.6° C. With respect to influence of the legume seed species on the development of C. maculatus, insects fed on cowpea had a faster embryonic, larva- pupa developmental time, preoviposition, and generation developmental time than those reared on horse bean or chickpea at all temperature degrees. The present results was accordance with those published by Swella and Mushobozy (2009). They stated that C. maculatus recorded the shortest developing period on cowpea in comparison with chickpea seeds. Also, Jehajo and Memon (2020) reported that the developmental period of C. maculatus was longer on black gram while shortest on cowpea and green gram. Also, the obtained results agree with those published by Nisar et al., (2021). They stated that the minimum growth period of C. maculatus was recorded on mung bean, followed by cowpea, kabuli chickpea, and desi chickpea. Moreover, the developmental span of C. maculatus from egg to adult was differ across on cowpea variety (Boeke et al., 2004 and Uddin and Adesiyun, 2012). The obtained results cleared that the average thermal unit's requirement for C. maculatus development differed on the different legume seed species. These results coupled with those obtained by Mobarakian et al., (2014); Kutcherov (2020); and Omar & Mahmoud, (2020). Moreover, Daglish et al., (2021) explained that average thermal unit's requirement for development of cowpea beetle differ depending on the strain of the insect.

#### **REFERENCES**

- Abd El-Kareim, A. I.; Ragab, M. E.; El-Salam, N. M. Ghanim, and Samira A. Abd El- Aal (2018): Seasonal Activity, Natural Enemies and Life Table Parameters of *Cryptoblabes gnidiella* Mill. on Mango Inflorescences. J. Plant Prot. and Path., Mansoura Univ. 9 (7): 393-397.
- Abd El-Kareim, A. I.; Ragab, M. E.; Seham Z. A. Ahmed, and A. A. Rashed (2023): Olfactory stimulants mediated egg-laying preference of cowpea and faba bean beetles and the effectiveness of some aromatic plant products as protective agents J. Plant Prot. and Path., Mansoura Univ. 14 (5): 133-138.

- Abd El-Kareim, A. I.; Yousef, Elwan E.A. and Naglaa M. (2010): Life and fertility tables of San Jose Scale, *Quadraspidiotus perniciosus* Comstock on different host plants. J. Plant Prot. and Path., Mansoura Univ. 1 (6): 385-391.
- Anandamay, A.P.B. (2012). Effect of temperature on biology of *Callosobruchus maculatus* (F.), Indian j. entomol. p:261:266.
- Boeke, S. J., van Loon, J. J. A., van Huis, A. and Dicke, M. (2004). Host preference of *Callosobruchus maculatus*: a comparison of life history characteristics for three strains of beetles on two varieties of cowpea, J. Appl. Entomol., 128(6); 390-396.
- Borude, D.M., Sonkamble, M.M.and Mutkule, D.S. (2012). Life-fecundity tables of *Callosobruchus chinensis* (Linn.) on different pulses. Pestology, 36(1);43-46.
- Campbell, A., Frazer, B.D., Gutierrez, A.P. and Macknauer, A.P. (1974). Temperature requirements of some aphids and their parasites. J. Appl. Ecol., 11; 431–438.
- Daglish, G.J, Jagadeesan, R., and Nayak, R.K.(2021). Temperature-dependent development and reproduction of the cowpea weevil, *Callosobruchus maculatus* F., in mungbean: Estimating a target temperature for its control using aeration cooling. J. Stored Prod. Res.(92). 101815
- El-Ghamery, A., Shaban, A.S., Farrag, R.M., and El-Basuoni, M.M. (2021). Genetic diversity of Egyptian cowpea (*Vigna unguiculata* (L.) Walp.) Landraces and their genetic relationships based on seed storage protein and isozymes. Egypt. J. Bot., 61(2); 361-374.
- FAO, Food Agricultural Organization (1994): Grain storage techniques, evaluation and trends in developing countries. FAO Agricultural Services Bulletin, 109, Rome, Italy.
- FAO, Food Agricultural Organization (2012). The State of Food Insecurity in the World. Executive summary report. Rome, Italy. p. 2.
- Huey, R. B. and Berrigan, D. (2001). Temperature, demography, and ectotherm fitness. Am. Nat., 158; 204–210.
- Jehajo, N. and Memon, N. M. (2020). Evaluation of the host preference and life history of *Callosobruchus maculatus* (F.) (Cowpea weevil) (Coleoptera: Chrysomelidae) on stored pulses. Pure Appl. Biol., 9(4); 2167-2174.
- Kutcherov, D. (2020). Stagewise resolution of temperaturedependent embryonic and postembryonic development in the cowpea seed beetle Callosobruchus maculatus (F.) **BMC** Ecology.20:50.
- Lale, N.and Vidal, S., (2002) The effect of four temperatures (25°C, 30°C, 35°C and 40°C) on oviposition and development of C. maculatus and *Callosobruchus subinnotatus* was estimated on bambara groundnut (*Vigna subterranea*) seeds. Temperature influenced oviposition and progeny development of C. maculatus. Egg-laying and progeny development in C. maculatus were optimal at 35°C. J. Stored Prod. Res. 39(5):459-470.

- Magagula, C. N. and Maina, Y. T. (2012). Activity of Callosobruchus maculatus (F.)(Coleoptera: Bruchidae) on selected bambara groundnut (Vigna subterranea L. Verdc.) landraces and breeding lines. J. Nat. Sci. Res. 2(3); 67-74.
- Mahroof, R., Subramanyam, B. and Eustace, D. (2003). Temperature and relative humidity profiles during heat treatment of mills and its efficacy against Tribolium castaneum (Herbst) life stages. J. Stored Prod. Res., 39; 555–569.
- Mobarakian, M., Zamani, A.A., Karmizadeh, J., and Emami, M. S.(2014) Modelling development of *Callosobruchus maculatus* and *Anisopteromalus calandrae* at various constant temperatures using linear and non-linear models. Biocontrol Sci Technol.24(11)1308: 1320.
- Nisar, M. S., Haq, I. U., Ramzan, H., Aljedani, D. M., Qasim, M., Islam, W. and Khan, K. A. (2021). Screening of different legumes for the developmental preference of *Callosobruchus maculatus* (Bruchidae: Coleoptera). Int. J. Trop. Insect Sci., 41(4); 3129-3136.
- Omar, Y. M. and Mahmoud, M. A. (2020). Effects of three constant temperature ranges to control *Callosobruchus chinensis* (Coleoptera: Bruchidae): a serious pest of pulses in Egypt. Int. J. Trop. Insect Sci., 40(4); 1013-1020.
- Osman M.A.M.; Mahmoud, M.F., and Mohamed, K.M. (2015): Susceptibility of Certain Pulse Grains to *Callosobruchus maculatus* (F.) (Bruchidae: Coleoptera), and Influence of Temperature on Its Biological Attributes. J. Appl. Plant Protection, Suez Canal Univ. 3: 9-15.

- Ouedraogo, P. A., Sou, S., Sanon, A., Monge, J. P., Huignard, J., Tran, B. E. and Credland, P. F. (1996). Influence of temperature and humidity on populations of *Callosobruchus maculatus* (Coleoptera: Bruchidae) and its parasitoid *Dinarmus basalis* (Pteromalidae) in two climatic zones of Burkina Faso. Bull. Entomol. Res., 86(6); 695-702.
- Roesli, R., Subramanyam, B., Fairchild, F. and Behnke, K. (2003). Trap catches of stored product insects before and after heat treatment of a pilot feed mill. J. Stored Prod. Res., 39; 521–540.
- Singh, A. K., Bharati1, R. C., Manibhushan, N. C. and Pedpati, A. (2013): An assessment of faba bean (Vicia faba L.) current status and future prospect. Afr. J. Agric. Res., 8(50); 6634-6641.
- Southwood, T. R. E. (1978). The construction, description, and analysis of age-specific lifetables. In Ecological methods (pp. 356-387). Springer, Dordrecht.
- Swella, G. B. and Mushobozy, D. M. K. (2009). Comparative susceptibility of different legume seeds to infestation by cowpea bruchid *Callosobruchus maculatus* (F.)(Coleoptera: Chrysomelidae). Plant Prot. Sci., 45(1); 19-24.
- Trivedi, A., Nayak, N. and Kumar, J. (2018): Recent advances and review on use of botanicals from medicinal and aromatic plants in stored grain pest management. J. Enstool. Zoo. Stud., 6(3); 295-300.
- Uddin, H. R.O. and Adesiyun, A.A. (2012). Laboratory investigation on oviposition and development of *Callosobruchus maculatus* (F.) on four varieties of cowpea. Agrosearch, 12 (1); 31 36.

# جدول الخصوبة والمتطلبات الحرارية لتطور خنفساء اللوبيا المرباة على بذور بقوليات مختلفة الحمد راشد عبدالنبي ، محمد السيد رجب ، سهام زينهم عبدالرحمن احمد و عبدالستار ابراهيم عبدالكريم

قسم الحشرات الاقتصادية - كلية الزراعة - جامعة المنصورة

#### الملخص

يهدف هذا البحث إلى تقييم تأثير درجات الحرارة وأنواع الحبوب البقولية (اللوبيا، الحمص، وفول الحصان) على جداول الخصوبة، ومدة مراحل النمو، والوحدات الحرارية المنز اكمة اللازمة لتطور خنفساء اللوبيا. أشارت النتائج في جداول الخصوبة إلى أن المعدل الجوهري الزيادة (m) لخنفساء اللوبيا التي تمت تربيتها على اللوبيا كان أعلى (0.062، 0.004، 0.062) و 0.016) من تلك التي تمت تربيتها على الحمص (0.016، 0.064) أو فول الحصان (0.062، 0.064، 0.064) أو فول الحصان (0.062، 0.064، 0.064) و 1.20 و 23 و 0.08 و 1.20 و 24.82 و 1.20 و 20 و 30 و 30.77 و 1.20 و