THE INSECT PESTS ATTACKING ONION PLANTS WITH SPECIAL REFERENCES TO THE ONION THRIPS Thrips tabaci LIND. AT MANSOURA REGION.

Awadalla, S. S.\*; M. E. El-Naggar\*\*; N. F. Abdel-Baky\* and Omnia F. Hamid\*\*

- \* Economic Entomology Dept., Faculty of Agric., Mansoura University.
- \*\* Plant Protection Res. Institute, Agric. Research Center, Dokki, Giza.

## **ABSTRACT**

The main insect pests inhabiting onion plants during the two seasons at Mansoura region were *Thrips tabaci* Lind.(36.3 and 36.9%), *Aphis gossypii* Glov. (28.7 and 28.5%), *Eumerus amoenus* Loew. (19.3 and 18.0%), *Empoasca lybica* de Berg. (11.1 and 11.8%) and *Liriomyza trifolii* Burgess (2.4 and 2.1%) in 2007/08 and 2008/09 seasons, respectively. On the other hand, the main insect pests inhabiting onion plants with low occurrence were *Nezara viridula* (0.4 and 0.4%), *Bemisia tabaci* (0.4 and 0.6%), *Spodoptera littoralis* (0.2 and 0.4%) and *Cryptoblabes gnidiella* (0.3 and 0.5%) during the two successive seasons, respectively.

The main predators inhabiting onion plants and associated with the insect pests infesting this crop during the two successive seasons were the coccinellid Coccinella undecimpunctata (31.7 and 17.0%), Coccinella septempunctata (32.3 and 38.7%), Cydonia vicina nilotica (19.2 and 28.7%) and the chrysopid, Chrysoperla carnea (16.8 and 15.6%) during 2007/08 and 2008/09 seasons, respectively.

The maximum number of T. tabaci nymphs by using direct count method were 785 and 675 nymphs/ 10 plants in the second week of April 2008 and in the first week of April 2009 in the two successive seasons, respectively. On the other hand, the maximum number of T. tabaci adults by using direct count method were 100 and 68 individuals/ 10 plants in the fourth week of March 2008 and in the second week of March 2009 in the two seasons, respectively. The average number of T. tabaci nymphs were 297.2  $\pm$  82.2 nymphs/ 10 plants during the first season 2007/08 and 249.9  $\pm$  80.9 nymphs/ 10 plants during the second season 2008/09, while the average number of T. tabaci adults were 41.1 $\pm$  9.8 and 30.2 $\pm$  8.9 individuals / 10 plants during two seasons, respectively.

Moreover, by using sticky trap method, the maximum number of T. tabaci adults were 218 and 200 individuals/trap in the first week of March 2008 and in the second week of April 2009 in the two seasons, respectively. The average number of T. tabaci adults were 112.0  $\pm$  14.6 and 92.7  $\pm$  21.2 individuals/ trap during the two seasons, respectively.

# INTRODUCTION

In Egypt, Onion (*Allium Cepa* L.) is an important field crop for both local consumption or for exportation.

According to statistics of Ministry of Agriculture and Land Reclamation, the total area cultivated with onion crop in 2006 exceeded 80 thousand feddan produced over 950 thousand tons of onion bulbs (Mahmoud, 2008). Onion plantations as well as bulbs during the storage are ofently subject to considerable insect infestation which effected in the crop quality and quantity. Onion plants usually subject to infestation by different insect pests during

their different stages of growth as the onion thrips *Thrips tabaci* Lind., the onion aphid, *Aphis gossypii* Glov., the cotton leaf hopper, *Empoasca Lybica* de Berg., the cotton white fly *Bemisia tabaci* Genn., the serpentine leaf miner *Liriomyta trifolii* Burgess and the onion bulb fly *Eumerus amoenus* Loew. Which caused yield losses (El-Sherif, 1971 in Eygpt; Johnson and Marshall, 1986 in Hawaii; Haydar and Sherif, 1987 in Eygpt; El-Bolok *et al.*, 1990 in Egypt; Gupta *et al.*, 1994 in India; Ciocioal *et al.*, 2002 in Brazil; Szwejde, 2005 in Poland; Mahmoud, 2008 in Egypt and Mahaffey and Cranshaw, 2010 in USA).

The present study was carriedout during two successive seasons 2007/08 and 2008/09 at Mansoura region to evaluate the following points:-

- Survey of the insect pest, and their associated predators on onion plants during the successive seasons.
- Study the population abundance of the onion thrips *T. tabaci* by direct counting and sticky trap methods.

#### MATERIALS AND METHODS

### Survey of insect pests and associated predators on onion plants:-

Survey of insect pests associated with onion at both open field and store, was carried out at Experimental research station, faculty of agriculture Masoura University, El-Mansoura region throughout two successive seasons [2007/08 and 2008/09]. Onion variety namely Giza 6 was direct seed in nursery bed on 15<sup>th</sup> November 2007, and 10<sup>th</sup> November 2008. Plants were transplanted 6<sup>th</sup> January 2008 and 5th January 2009.

The experimental area was about half faddan divided into four plots for each varsities (Each plot 490m²). The normal agriculture treatment of land preparation, Irrigation, mechanical weeds control and fertilization were followed. Chemical control was avoided entirely during the growing since the appearance of seedlings. Ten random plants per plots were cut the base at weekly intervals and pleased in plastic bag for inspection in the laboratory. The insect pests which were found were collected and identified. The Immature stages of lepidopterous insects were reared till emergence of adults for identification. Berlese tullgren method was used for extraction mite from onion samples and from soil around the plant. Samples kept fro 24hrs below 60 watt electric lamp, and the mite were received in patri dish was filled with water.

#### The population abundance of the onion thrips *T.tabaci*:-

During survey studies of the pests associated with onion plant in Experimental research station, Faculty of Agriculture Mansoura University during two successive seasons 2007/08 and 2008/09. These experiments were carried out for the two successive seasons to determined population abundance of the main insect pests and their associated predators. Experimental studies carried out with onion variety namely Giza 6 and the seedlings were transplanted on 6<sup>th</sup> and 5<sup>th</sup> January 2008 and 2009, respectively.

Approximately 1/4 Fadden was divided into four equal plots. Culture methods were followed as commonly practiced and chemical control was a voided. Sampling began in the second week of January2008 and 2009. Samples were carried out weekly until harvest.

Two methods were used for estimating the population abundance of the insects on onion thrips *T. tabaci*. Field visual counting and yellow sticky traps according to Fourier *et al.*, (1995) were carried out during the two successive seasons. For field direct counting, 10 onion plants randomly selected from each plot were carefully cut at ground level before formed the bulb in the early season. When bulbs were formed, Plant samples were cut from the upper part of the bulb. Plants were carefully handled to avoid disturbing the insects on plants. Plants placed in plastic bags and transported immediately to the laboratory. All leaves of samples were carefully inspected and the number of the insect pests and their associated predator were counted and recorded by using stereoscope binocular. Second methods yellow sticky traps [YST], with10x20cm constructed from cardboard and coated with thin layer of adhesives were used to evaluate the adult of some insect pests.

The traps were held by small wooden sticks in a vertical position and, five traps per plot were used. The height of the traps was adjusted with growth of plants the traps were placed in the field in the early morning after remaining in the field for one week. The traps were taken into the laboratory and the number of adult of the insects on the entire trap surface were counted with 10x hand lens.

## **RESULTS AND DISCUSSION**

# Survey of the onion pests:-

Data presented in Table (1) showed that, 10 injurious insect specie's affiliated to five orders were recorded on onion plant during the two successive seasons 2007/08 and 2008/09 at Mansoura region. On the other hand, data in Table (1) represented on mite specie *Eriophes tubipae* Keifer was recorded inhabiting onion plants (Leaf and bulbs) during the two successive seasons. Moreover, data presented in table (1) showed that 4 predatory insects inhabiting onion plants during the two successive seasons.

Data illustrated in table (2) showed that, the main insect pests attacking onion plants were ten insect species affiliated to five orders and one mite specie were recorded in onion leafs and bulbs during the two seasons. The onion thrips *T. tabaci* recorded the most abundant specie during the two successive seasons with the total numbers and ratio 7428=36.3% and 7499=36.9% followed by onion aphids *A. gossypii* 5882=28.7% and 5795=28.5%; onion bulb fly *E. amoenus* 3947= 19.3% and 3680= 18.0% and the cotton leaf hopper *E. lybica* 2287= 11.1% and 2393 =11.8% during seasons 2007/08 and 2008/09, respectively. On the other hand, the lowest abundant insect pests attacking onion plants were the cotton leaf worm *S. littoralis* with the total numbers and ratio 50= 0.2% and 85= 0.4% followed by onion maggot *D. alliria* 60= 0.3% and 75= 0.4% and the garlic moth *C. gnidiella* 70= 0.3% and 93= 0.5% during the two successive seasons 2007/08

and 2008/09 respectively. Only one specie, the dry bulb mite, *Eriophes tulipae* keifer was recorded attacking onion leafs and bulbs during the two seasons with percentage 0.5% (Table 2).

Table (1):- systematic list of the pest and natural enemies associated with onion plant in field during two successive seasons

2007/08 and 2008/09 at Mansoura region.

Common mane	Scientific name	Period of occurrence	Status	stages	site	Frequently Occurred
Onion thrips	Thrips tabaci	From Jan.	Pest	N. & A.	Leaf	Abundance
Onion aphid	Aphis gossypii	From Mar.	Pest	N. & A.	Leaf	Frequently
Cotton leaf hopper	Empoasca lybica de Berg.	From Feb.	Pest	N. & A.	Leaf	Frequently
Leaf miner	Liriomyza trifolii	From Nov.	Pest	L. & A.	Leaf	Frequently
Onion maggot	Eumerus amoenus	From Apr.	Pest	L.	Bulb	Abundance
Green bug	Nezara viridula	From Mar.	Pest	N. & A.	Leaf	Rare
Tomato White fly	Bemisia tabaci Genneadius	From Nov.	pests	N. & A.	Leaf	Rare
Onion Maggot	Dalia alliria Fonseca	From Nov.	pests	ĢL.	Leaf	Rare
The dry bulb mite	Eriophes talipae	From Feb.	Pests	A.	Leaf & Bulb	Rare
Cotton leaf worm	Sopdoptera littoralis Bios.	From Mar.	Pests	L.	leaf	Frequently
Garlic moth	Cryptoblabes gnidiella Mill	From Jun.	pests	L.	Bulb	Rare
Eleven spot beetle	Coccinella undercimpuncatata	From Mar.	Predator	L. & A.	Leaf	Abundance s
Seven spot beetle	Coccinella septempuncatatea	From Mar.	predator	L. & A.	Leaf	Abundance s
Lady beetle,	Vicina nilitica Muls.	From Mar.	Predator	L. & A.	Leaf	Abundance
Green lacewing	Chrysonilo carnea Steph	From Mar.	Predator	N. & A or L. & A.	Leaf	Rare

A: Adult N: Nymph L: Larva

Table (2):- The main insect pests attacked onion crop during seasons 2007/08 and 2008/09 at Mansoura region.

Common name	Scientific name	Number and the percentage of The insect pest				
Common name	Scientific fiame	2007/ 08		2008/ 09		
		No.	%	No.	%	
Onion thrips	T. tabaci.	7428	36.3%	7499	36.9%	
Onion aphid	A. gossypii	5882	28.7%	5795	28.5%	
Cotton leaf hopper	E. lybica	2287	11.1%	2393	11.8%	
Leaf miner	L. trifolii	500	2.4%	430	2.1%	
Onion bulb fly	E. amoenus	3947	19.3%	3680	18%	
Green bug	N. viridula	80	0.4%	75	0.4%	
Tomato white fly	B. tabaci.	85	0.4%	120	0.6%	
Onion Maggot	D. alliria	60	0.3%	75	0.4	
Cotton leaf worm	S. littoralis	50	0.2%	85	0.4%	
Garlic moth	C. gnidiella	70	0.3%	93	0.5%	
Dry bulb mite	E. tulipae	100	0.5%	105	0.5%	
Total		20389	100%	20350	100%	

As a concloustion, the main insect pests inhabiting onion plants during the two seasons at Mansoura region were *T. tabaci* (36.3 and 36.9%), *A. gossypii* (28.7 and 28.5%), *E. amoenus* (19.3 and 18.0%), *E. lybica* (11.1 and 11.8%) and *L. trifolii* (2.4 and 2.1%) in 2007/08 and 2008/09 seasons, respectively. On the other hand, the main insect pests inhabiting onion plants with low occurrence were *N. viridula* (0.4 and 0.4%), *B. tabaci* (0.4 and 0.6%), *S. littoralis* (0.2 and 0.4%) and *C. gnidiella* (0.3 and 0.5%) during the two successive seasons, respectively.

These results are in Agreement with those of El-Bolok *et al.*, (1990) in Egypt, Gupta *et al.*, (1994) in India, Ciocioal *et al.*, (2002) in Brazil and Duchovski (2003) in Poland, they mentioned that, *T. tabaci, A. gossypii, L. trifolii* and *N. viridula* were the most harmful pests attacking onion plants.

Data presented in Table (3) showed that, the coccinellid predators were the most abundant predators associated with the insect pests infesting onion plants during the two successive seasons at Mansoura Region it can noticed that, *C. septempunctata* more abundant predator with total number and ratio 202= 3.23% and 347= 38.7% followed by *C. undecimpunctata* 198= 31.7% and 153= 17.0% and *C. vicina nilotica* 120= 19.2% and 238 = 28.7% during the two seasons 2007/08 and 2008/09, respectively. On the other hand, the lowest abundant predator was *C. carnea* with total number and ratio 105= 16.8% and 140= 15.6% during the two seasons, respectively.

As a conclusion, data illustrated in Table (3) indicated that, the main predators inhabiting onion plants and associated with the insect pests infesting this crop during the two successive seasons were the coccinellid *C. undecimpunctata* (31.7 and 17.0%), *C. septempunctata* (32.3 and 38.7%), *C. vicina nilotica* (19.2 and 28.7%) and the chrysopid, *C. carnea* (16.8 and 15.6%) during 2007/08 and 2008/09 seasons, respectively. These results are in agreement with those of Abd El-Fattah (1980) and El-Bolok *et al.*, (1990). They stated that, the coccinellid predators associated with the insect pests on onion plant, were *C. undecimpunctata*, *C. septempunctata* and *C. vicina nilotica*.

Table (3): The main insect predators associated with the insect pests infesting onion crop during seasons 2007/08 and 2008/09 at Mansoura region.

	•				
Common Scientific name		er and the percentage of The predator			
name		2008 2009		09	
		No.	%	No.	%
Eleven spot beetle	C. unde cimpuncatata	198	31.7 %	153	17.0
Seven spot beetle	C. septempuncatata.	200	32.3 %	347	38.7 %
Lady beetle	C. Vicina niloitica	120	19.2%	258	28.7%
Green lacewing	Ch. carnea	105	16.8%	140	15.6%
Total		625	100%	898	100%

## Population abundance of the onion thrips T. tabaci:-

The data presented in Fig. (1) indicated that, during the first season 2007/08, the number of onion thrips, *T. tabaci* began with 7 nymphs/10 plants (13.8°C and 72.8% R.H) in the second week of January 2008 and then increased gradually to reached its maximum of 785 nymphs/10 plants (21.0°C and 77% R.H) in the second week of April 2008. On the other hand, data illustrated in Fig. (1) showed that, during the first season, the numbers of *T. tabaci* adults began with 11 individuals /10 plants (13.8°C and 72.8% R.H) in the second week of January 2008 and then increased to reached the maximum number of 100 individuals /10 plants (13.5°C and 55.6 R.H) in the fourth week of March 2008.

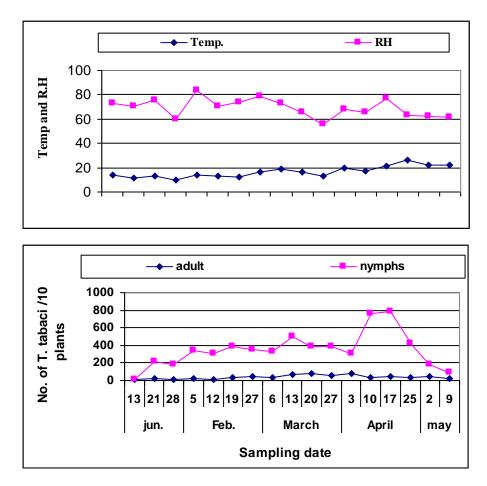
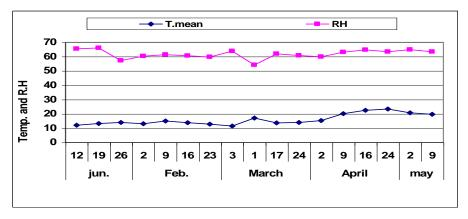


Fig (1): Population abundance of *T. tabaci* on onion crop during season 2007/08 at Mansoura region.

Data represented in Fig. (2) indicated that, during the second season 2008/09 the number of the onion thrips, *T. tabaci* nymphs began with a few number of 16 nymphs /10 plants (12.0°C and 65.4% R.H) in the second week of January 2009 and then increased gradually to reached its maximum number of 675 nymphs /10 plants (20.1 °C and 64.7% R.H) in the first week of April 2009. On the other hand, data presented in Fig. (2) showed that, during the second season, the number of *T. tabaci* adults began with small number of 11 individuals /10 plants (12.0 °C and 65.4% R.H) in the second week of January 2009 and increased gradually to reached the maximum 68 individuals (17.0 °C and 16.9% R.H) in the second week of March, 2009.



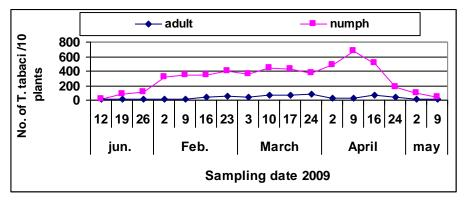


Fig (2): Population abundance of *T. tabaci* on onion crop during season 2008/09 at Mansoura region.

The data arranged in Table (4) showed the monthly average number of T. tabaci on onion plants during the two successive seasons 2007/08 and 2008/09 at Mansoura region. It can noticed that, the highest average numbers of *T. tabaci* nymphs were 536.8 and 368.3 nymphs /10 plants in April in both seasons 2007/08 and 2008/09, respectively. On the other hand,

the highest average number of *T. tabaci* adults were 72.4 and 59.8 individuals /10 plants in March in the two seasons, respectively.

Table (4): Monthly average number of *T. Tabaci* on onion crop during seasons 2007/08 and 2008/09 at Mansoura region.

Mantha	2007/08		2008/09		
Months	Nymph	Adult	Nymph Adu		
January	136.0	16.3	71.3	14.33	
February	344.8	50	355.78	32.0	
March	378.8	72.4	412.4	59.8	
April	536.3	39.8	368.38	35.0	
May	90.0	27.0	42.0	10.0	
Total	1485.9	205.5	1249.8	151.1	
Mean±S.E.	297.2 ±82.2	41.1 ±9.8	249.9 ±80.9	30.2 ±8.9	

Data illustrated in Fig. (3) showed that, the population abundance of *T. tabaci* adults by using sticky traps method in the first season 2007/08 began with number of 64 individuals/trap (13.8°C and 72.8% R.H.) in the second week of January 2008 and then increased gradually reaching its maximum number of 218 individuals/ trap (13.6°C and 70.3% R.H.) in the first week of March 2008.

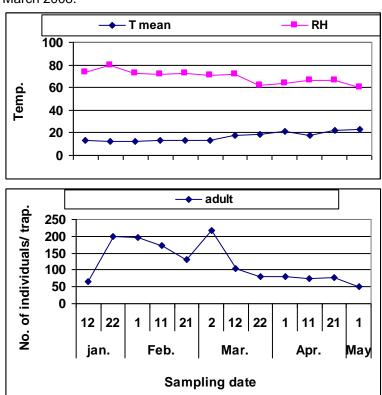


Fig. (3): Population abundance of adult of *T. tabaci* by sticky trap during season 2007/08 at Mansoura region.

Data represented in Fig. (4) showed that, during the second season 2008/09 the number of *T. tabaci* adults by using sticky trap methods began with new few number of 25 individuals/trap (11.7°C and 64.9% R.H.) in the second week of January 2009, then increased to reached the maximum number of 200 individuals/ trap (16.1°C and 57.1% R.H.) in the second week of April 2009.

As shown in Table (5) the highest average number of *T. tabaci* adults by using sticky trap method were 166.7 individuals/ trap in February 2008 in the first season and 179.7 individuals/ trap in March 2009 in the second season.

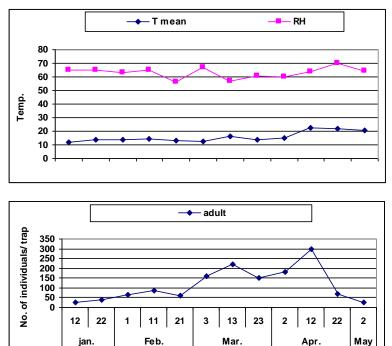


Fig. (4): Population abundance of adult of *T. tabaci* by sticky trap during season 2008/ 09 at Mansoura region.

Sampling date

Table (5): Monthly average number of *T. tabaci* on onion crop by sticky trap during seasons 2007/08 and 2008/09 at Mansoura region

map daming coacerie zeer, to and zeec, to at maneral a region					
Months	2007/08	2008/09			
January	132.0	32.5			
February	166.7	69.7			
March	134.7	179.7			
April	76.7	131.7			
May	50.0	50.0			
Total	560.01	463.6			
Mean±S.E.	112.0 ± 14.6	92.7 ± 21.2			

As a conclusion, data represented in Fig. 1, 2, 3, 4 and Tables 4 and 5 indicated that, the maximum number of T. tabaci nymphs by using direct count method were 785 and 675 nymphs/ 10 plants in the second week of April 2008 and in the first week of April 2009 in the two successive seasons, respectively. On the other hand, the maximum number of T. tabaci adults by using direct count method were 100 and 68 individuals/ 10 plants in the fourth week of March 2008 and in the second week of March 2009 in the two seasons, respectively. The average number of T. tabaci nymphs were 297.2  $\pm$  82.2 nymphs/ 10 plants during the first season 2007/08 and 249.9  $\pm$  80.9 nymphs/ 10 plants during the second season 2008/09, while the average number of T. tabaci adults were 41.1 $\pm$  9.8 and 30.2 $\pm$  8.9 individuals / 10 plants during two seasons, respectively.

Moreover, by using sticky trap method, the maximum number of T. tabaci adults were 218 and 200 individuals/trap in the first week of March 2008 and in the second week of April 2009 in the two seasons, respectively. The average number of T. tabaci adults were 112.0  $\pm$  14.6 and 92.7  $\pm$  21.2 individuals/ trap during the two seasons, respectively. These results are in agreement with those of El-Sherif (1971) in Egypt, Edlson *et al.*, (1986) in USA, Hamdy and Salem (1994) in Egypt and Shahnawaz and Goud (2005) in India.

### **REFERENCES**

- Abd-El-Fattah, T.A. (1980). Factors affecting the insects population during the storage of onion bulb. M.Sc. Thesis, Fac. Agric., Al-Azhar Univ. Egypt, 94pp.
- Ciocioal, A.I.; F. H. Franca; A.I. Ciocioal, (2002). Pests associated with onion crops and their control.Informe-Agropecuario.2002;23[218]:68-74.
- Duchuveskiene,-L. (2003). Dynamics of pests harmfulness in onion crop depending on growing technique. sodinikyste- ir- Darzininkyste. ;22[1]153-163.(c.f. CAB Abstract)
- Elsherif, A.R.A. (1971). Studies on insects infesting onion and garlic in field and storage. Ph,D, Thesis, Fac Agric., Cairo. Univ.. Egypt 29pp
- El-Bolok, M.M.;Islmail,I. I. and H.A. El-Shabrawy, (1990). Survey and relative abundance of insects attacking onion in field and store with the accompanied natural enemis at Giza and Assuit regions. Annals of Agric. Sci., Moshtohor, 28[3]:1791-1804
- Edelson, J.V.; , J. J. Magaro and T. A. Royer (1991). Onion cultivar yield response to onion thrips infestation. Progress-Report-Texas-Agriculture-Experment-Station.(PR- 4815):3.
- Fourier, F.; Boivin;-G;Stewart,-R-K.(1995) .Impact and economic threshold of Thrips tabaci on onions.Thrips biology and management :- proceeding of the 1993-International conference- on Tgysanoptera.;71-76. PR-4815):3
- Gupta R.P., K.J. srivastava, U.B. Pandey. (1994) .Diseases and insect pests of onion in India.International symposium on Allium for Tropics. Acta Horti., 358:256-269. (C.F CAB Abst.)

- Haydar, M. F. and L. S. sherif, (1987). Ecological aspects and developing method of onion pests control. Bullentin of the Entomological-society of Egypt Economic series. 16: 119-126.
- Hamdy, M.k. and M. salem (1994). The effect of plantation dates of onion temperature and relative humidity on the population density of the onion thrips Thrips tabaci Lind. in Egypt .Annals Agric. Sci., Ain Shams Unive., Cairo, 39[1]: 417-424.
- Johnson, L. and w. Marshall (1986). Effect of intercropping Beans and onions on population of Liriomiyza spp and associated parasitic Hymenoptera .Hawaiian Entomolo., Soci., Vol. 27 (12) 23: 35.
- Mahnoud, H.H.(2008). Ecological Studies on certain insect pests of onion with special emphasis on the onion bulb fly Eumerus anoenus Loew. Ph.D. Thesis, Fac. Agric., Cairo Unvi., Egypt 125 pp.
- Mahaffey, L.A; Cranshaw, W.S. (2010). Thrips species associated with in Colorado. Southwestern Entomolo., 35:1,45-50.10 ref.
- Szwejda, J. (2005). pests threatening onion in Poland. Nowosci- Warzwniczy, 40:53-59. [C.F.CAB Abstracts].
- Shahnawaz-K. and K-B. Goud,- (2005). Survey seasonal incidence of onion thrips , Thrips tabaci [Lindeman]. Karntaka- J. Sci., 18[2]:510-512.

الآفات الحشرية التي تهاجم نباتات البصل مع اهتمام خاص بحشره تربس البصل

سمير صالح عوض الله\*، محمود السيد النجار \*\*، نجدى فاروق عبد الباقى \*و أمنية فيصل حامد \*\*

- \* قسم الحشرات الإقتصادية كلية الزراعة جامعة المنصورة \*\* معهد بحوث وقاية النباتات مركز البحوث الزراعية الدقى الجيزة

أهم الأفات الحشرية المتواجدة على نباتات البصل خلال موسمي الدراسة المتتالية بمنطقة المنصورة كانت تربس القطن أو البصل (36.3, 9.95%) من القطن أو البصل (28.7, 28.5%) ذبابة البصل الكبيرة (19.3, 18.0%) ونطاط أوراق القطن (11.1, 11.8%) وذبابة أوراق الفول (2.1, 2.4%) خلال 2009/2008, 2008/2007 على التوالي. من جهة أخرى أهم الآفات الحشرية المتواجدة بحقول البصل بتعداد قليل كانت البقة الخضراء (0.4, 0.4%) والنبابة البيضاء (0.4, 0.6%) ودودة ورق القطن (0.2, 0.4%) وفراشة الكربتوبلابس (0.3, 0.5%) خلال موسمى الدراسة المتتاليين على التوالى.

وجد أن أهم المفترسات الحشرية المتواجدة في حقول البصل والمصاحبة للآفات الحشرية التي تصيب المحصول خلال موسمي الدراسة المتتاليين كانت مفترسات أبو العيد ذو الإحدى عشر نقطة (31.7, 17.0%) وأبو العيد ذو السبع نقاط (32.3, 38.7%) وأبو العيد الأسود (19.2, 28.7%) وأسد المن (16.8, 15.6%) خلال موسمي الدراسة على التوالي.

وجد أن أعلى تعداد لحوريات تربس القطن بإستخدام طريقة العد المباشر كانت 785 و 675 حورية/10 نباتات وذلك في الأسبوع الثاني من إبريل 2008 والأسبوع الأول من إبريل 000 حررية .0. . 2009 خلال سنتى الدراسة على التوالى.

ومن جهة أخرى وجد أن أعلى تعداد للحشرات الكاملة لتربس القطن بطريقة العد المباشر كانت 68, 100 فرد/10 نباتات في الأسبوع الرابع من مارس 2008 والأسبوع الثاني من مارس 2009 خلال موسمي الدراسة على التوالي . متوسط تعداد الحوريات كان 297.2  $\pm$ 82.2 حورية/10 نباتات خلال الموسم الأول 2008/2007 وكان 249.9  $\pm$ 80.9 حورية/10 نباتات خلال الموسم الثانى . بينما كان متوسط تعداد الحشرات الكاملة لتربس القطن 41.1  $\pm$ 8.9  $\pm$ 8.9 فرد/10 نباتات خلال سنتى الدراسة على التوالى . علاقة على ذلك وجد أن أعلى تعداد للحشرات الكاملة لتربس القطن بإستخدام المصائد

علاوة على ذلك وجد أن أعلى تعداد للحشرات الكاملة لتربس القطن بإستخدام المصائد الصفراء كان 218, 200 فرد/ مصيدة في الأسبوع الأول من مارس 2008 والأسبوع الثاني من إيريل 2009 في موسمي الدراسة على التوالى . وكان متوسط التعداد  $\pm$  112.0  $\pm$  20.7 , 14.6  $\pm$  21.2 فرد/ مصيدة خلال موسمي الدراسة على التوالى

قام بتحكيم البحث

أ.د / عبد البديع عبد الحميد غانم أ.د / حمدى أحمد محمد

كلية الزراعة – جامعة المنصورة كلية الزراعة – جامعة الازهر