INFLUENCE OF SOME PLANT OILS ON SOME BIOLOGICAL ASPECTS OF THE COTTON LEAF WORM, Spodoptera littoralis (Boisd.) Amal E. Marouf.

Plant Protection Research Institute, Doki, Egypt

ABSTRACT

The effectiveness of some essential oils -menthol, lemon and their mixture was evaluated under laboratory conditions against egg masses, 2nd instars larvae and pupae of cotton leaf worm, *Spodoptera littoralis*..

The obtained results indicated that the effect of the oils on *S. littoralis* eggs can be summarized as delayed embryonic development and ovicidal activity. According to the hatchability % of the treated eggs, data showed that at the lowest concentration (5000 ppm), of the mixture ($35.8 \pm 6.1\%$), lemon ($41.7 \pm 4.7 \%$) and menthol extracts ($45.8 \pm 7.8 \%$) caused a significant reduction in percent hatchability compared with control ($90.3 \pm 6.2 \%$). On the other hand ,mixture of menthol and lemon oils exhibited the highest toxic effect against egg stage followed by lemon and menthol extracts. However, the LC50 values were 456.09, 2130.13 and 3456.17 ppm, respectively.

The oils showed toxic and morphogenetic effects on *S. littoralis* 2^{nd} instars larvae. Mixture of menthol and lemon was the most effective against 2^{nd} instars larvae of *S.littoralis* followed by lemon and menthol alone. The LC₅₀ values were 6813.79, 11410.92 and 11944.89 ppm, respectively. On the other hand, the extracted oils had been shown to cause some morphological changes in treated larvae.

In respect to pupal stage, menthol caused the highest toxic effect against *S.littoralis* pupae followed by the mixture and lemon extract .on the other hand, all extracted oils caused malformations in the emerged moths

Effect of LC_{50} of the plant extracts on 2nd instar larvae of *S. littoralis* was evaluated under semi-field conditions .Mixture was the most effective against *S.littoralis* larvae followed by lemon and menthol compounds. The LC_{50} values were 6813.8, 11410.9 and 11944.9ppm, respectively.

Keywords: Spodoptera littoralis, lemon oil, menthol oil, Malformation

INTRODUCTION

Among all cotton pests in Egypt, the cotton leaf worm, *Spodoptera littoralis* (Boisd.), is one of the most important pests. This pest has a very wide host range of at least 87 plant species over 40 plant families including many vegetable, fruit and ornamental crops. Thus, this pest seemed a destructive pest, not only to cotton, but also to other field crops (Reda *et al.,* 2013).it has at least 7 generations a year (Magd Eldin& El-gengaihi, 2000).

In Egypt, many problems have been uncounted as a result of the extensive use of synthetic chemical insecticides. Increasing problems concerning with the application of insecticides including insecticides resistance, residual contamination of human foods, mammalian toxicity and pollution of the environment (Abd El- Wahab, 2003).

Plant derived extracts and photochemical have long been a subject of research in an effort develop alternatives to conventional insecticides. It play an increasingly prominent role as alternatives pesticides due to the increasing concern on health hazards, environmental pollution and negative effects on non target organisms (Sharma et al.,2006). Botanical extracts are important products for pest management (Farzana, 2012, Noureddin, et al 2012). The deleterious effects of plant extracts on insects can be manifested in several manners including insecticidal, repellence to pests, antifeedant effects and insect growth regulation (Wang, *et al.* 2009 and Noureddin, et al 2012).

Plant phenols represent a structurally diverse and widely distributed class of allelochemicals. The protection afforded by phenols against plant herbivores was primary factor in their selection during plant evolution (Kathirvelu Baskar 2012). A few phenolic compounds isolated from plants have been found to possess properties that alter insect behavior and physiology (Harwood et al, 1990, Michaelakis et al, 2011 and Karamaouna et al, 2013) . The characterization of the type of phenolics in response to herbivor is important to understand the interaction of plant and herbivore and is useful to develop new control strategies for pest control.

So, the aim of the present work aims to evaluate the influence of the phenolic compounds (menthol ;lemon and their mixture) on some biological aspects of *S. littoralis*, (Boisd) immature stages (eggs, 2nd instars larvae and pupae).

MATERIALS AND METHOD

Insect sources:

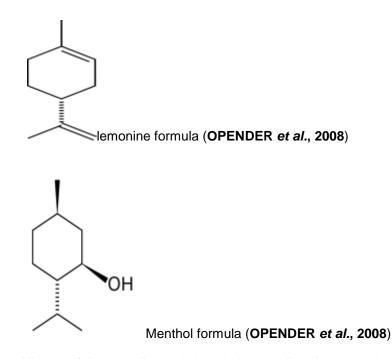
To have a culture of the cotton leaf worm, *Spodoptera littoralis* (Boisd.), freshly eggs masses were obtained from a susceptible laboratory strain maintained in the Integrated Pest Management (IPM) laboratory; Cotton leaf worm Department, Plant Protection Research Institute, Dokki, Egypt.

All stages of *S. littoralis* were reared and tested at $27\pm2^{\circ}$ C and 65 ± 5 % R.H (EL-Defrawi *et al.*, 1964). Larvae were fed on fresh caster bean (*Ricinus communis* L) leaves until pupation. The full grown larvae were collected and placed in clean Jars with moist saw dust placed at the base to provide the pupation site. Adults were fed on 10% sugar solution offered in a piece of cotton tissue soaked in this solution., fresh green leaves of tafla, *Nerium oleander* (L.) were provided for egg laying.

Plant materials and isolation of essential oils:

To have oil extraction from each host plant, fresh leaves of peppermint, *Mentha piperita* L. (Lamiales: Lamiaceae) as well as fresh peels of lemon fruits ,*Citrus limon* L. (Sapindales: Rutaceae) were washed and dried at room temperature.

Essenial oils (volatile oils) of lemon *Citrus limon* L. and peppermint leaves (*Mentha spesies*) were extracted by steam distillation apparatus in the laboratory at Plant Protection Institute, Mansoura, Egypt. The oil was separated dried over anhydrous sodium sulfate and stored in dark glass bottles at 4° C in refrigerator until used (Mohammed and Hany, 2013).the active ingredient of lemon oil and peppermint oil are lemonine and menthol .and the Chemical formula was:



Mixture of the two oils made by mix lemon oil and peppermint oil 1:1 proportion.

Crude oil was dissolved to give 200000 ppm stock solution of each extract. The stock solutions were prepared fresh by prior to doing the experiments, Tween-20 emulsifier was added at a concentration of 0.02% to the dilution before preparing the tested concentrations (5000,7500, 10000, 15000 and 20000 ppm) for bioassays Mixture of lemon and peppermint oils(1:1 proportion) was used.

Laboratory bioassay:

i) Influence of tested oils on egg stage:

To study the effect of the previously extracted oils on *S. littoralis* egg stage, healthy tafla leaves with homogenous egg masses (100 eggs/ mass/ leaf) were collected from the laboratory colony. Leaves with egg masses on it were sprayed on each of different concentrations of the tested oils. Leaves sparyed with distilled water served as control. After spraying, the leaves were air - dried and placed at the bottom of glass Petri dishes (which was lined with a wet filter paper) until hatching. Three replicates were used for each concentration, .Microscopic examination was made after 3&4 days. In each treatment the number of egg hatches was calculated.

ii)Influence of tested oils on 2ndinstars larvae:

Fresh castor bean leaves homogenous in size were dipped for approximately 10 seconds into each of different concentrations (5000, 7500, 10000, 15000 and 20000 ppm) of the tested oils. Leaves dipped in distilled

Amal E. Marouf.

water served as control. After dipping, the leaves were air - dried and placed at the bottom of glass Petri dishes (which was lined with a wet filter paper). Ten 2nd instars larvae /replicate were allowed to feed on treated leaves .three replicates were done for each treatment. Larvae were allowed to feed on treated leaves for only 24 h, then, live were supplied with untreated castor bean leaves. The insect were observed and examined daily for 7 successive days after treatment. The toxicity data were recorded at one, three, five and seven days post treatment and LC₅₀values were calculated.

iii) Influence of tested oils on pupal stage:

The previously mentioned extracts wer bioassayed against the newly formed pupae by using sterilized Petri-dishes. Ten newly formed pupae were placed at the bottom of each Petri dish.Each concentration was sprayed directly on the pupae. Other Petri-dishes were treated with distilled water and used as controls. After spraying, the pupae were air - dried and kept in glass container until adult emergence .Three replicates were used for each concentration and maintained under laboratory conditions .Percentages of adult emergence were recorded.

The mortality percentage was estimated and corrected according to the Abbott's formula (1925). LC_{50} values were determined using probit analysis statistical method of Finney (1971).

Equation: Sun, 1950 (to determine LC₅₀ index)

Toxicity index for LC_{50} = LC_{50} of the most effective compound

X 100

 LC_{50} of the least effective compound

Semi field bioassay:

To evaluate the semi -field efficiency of the extracted oils against cotton leaf worm, LC_{50} of each treatment was applied on pepper leaves (*Capsicum annuum* I.) under field condition. .Treated pepper leaves were collected after zero time and transfer directly to the laboratory. Ten 2nd instars larvae /replicate were allowed to feed on treated leaves. Three replicates were done for each treatment. The mortality percent was calculated as previously mentioned.

RESULTS

(1) Laboratory Experiments:

Influence of tested oils on egg stage:

The effectiveness of the extracted oils and their mixture was evaluated under laboratory conditions. The obtained results are summarized in Tables (1 and 2) and illustrated in Figure (1).

The effect of the oils on *S. littoralis* eggs can be summarized as delayed embryonic development and ovicidal activity.

As shown in Table (1), all extracted oils significantly inhibited the embryonic development of **S**. *littoralis* eggs, especially by using their mixture. However, the proportion of non hatching eggs was considerably high in

J. Plant Prot. and Path., Mansoura Univ., Vol.5 (4), April, 2014

treated egg-mass in comparison with untreated one. On the other hand, at 15000 and 20000 ppm of the tested extracts, the percent of non hatching eggs was more than 90 % on third day of treatment in comparison with control (14.2 %). Also, it could be notice that the proportion of non hatching eggs increased as the oil concentration increased. So, it could be concluded that tested plant extracts had delayed effect on the embryonic development of *S. littoralis*.

According to the hatchability % of the treated eggs, data show that at the lowest concentration (5000 ppm), of the mixture (35.8 \pm 6.1%), lemon (41.7 \pm 4.7 %) and menthol extracts (45.8 \pm 7.8 %) caused a significant reduction in percent hatchability compared with control (90.3 \pm 6.2 %).

Statistical analysis indicated that mixture of both lemon and menthol extracts had the highest efficiency against *S. littoralis* eggs, while lemone and menthol oils ranked second in the order of activity.

Table (1):Efficacy of some plant oils (menthol, lemon and their mixture)
against the cotton leaf worm, Spodoptera littoralis Boisd.eggs
under laboratory conditions (27±2 °C and 65±5% RH.) (L.S.D (5
%) =9.4).

	Conc.	Non hat	ching propor	treatments	Hatchability % ±			
Treatments	(ppm)	One day Three days		Five days Seven days		SE		
	5000	0	66.67	73.33	76.67	45.8 ± 7.8 b		
Menthol oil	7500	0	86.67	70	70	43.3 ± 6.3 b		
	15000	0	93.33	73.33	66.67	41.6 ± 9.9 b		
	20000	0	96.66	83.33	93.33	31.7 ± 5.6 bc		
	5000	0	80	80	73.33	41.7 ± 4.7 b		
Lemon oil	10000	0	88.33	93.33	68.33	37.5 ± 8.6 b		
Lemon on	15000	0	96.67	73.33	90	35.0 ± 7.2 bc		
	20000	0	100	93.33	90	29.2 ± 5.3 bc		
Mixture of	5000	0	86.67	80	90	35.8 ± 6.1 bc		
menthol+	10000	0	96.67	86.67	83.33	33.3 ± 7.3 bc		
lemon oils	15000	0	100	83.33	93.33	30.8 ± 8.4 bc		
	20000	0	100	91.67	95	28.3 ± 7.6 bc		
Control (Distilled water)		0	14.2	9.7	9.7	91.6±6.2a		

Data presented in Table (2) and Fig. (1), revealed that mixture of menthol and lemon oils had the highest toxicity against egg stage of *S.littoralis* followed by lemon and menthol extracts. The LC₅₀ values were 456.09,2130.13 and 3456.17ppm, respectively. The toxicity index values were 100, 21.41 and 13.20 for mixture oils followed by lemon and menthol oils, respectively. The slope values indicated that, mixture of both oils had the lowest value was 0.34 followed by 0.51 and 0.51 for lemon oil and menthol oil, respectively. Also, LC₉₀/ LC₅₀ values were 64o2.81, 325.75 and 344.72, respectively.

	IIIIOI	alls Doisu.							
Treatments	Conc.	Corrected non hatching%	LC ₅₀	LC ₉₀	Slope± S.D.	Toxicity indexLC₅₀	LC ₉₀ / LC ₅₀	R	Ρ
	5000	54.17							
Menthol oil	7500	56.67	3456.17	1191400.86	0 51 0 27	13.20	344.72	0.861	0.528
	15000	58.44	3430.17		0.51±0.27				0.526
	20000	68.33							
	5000	58.33	2130.13	693951.29	0.51±0.28	21.41	325.75	0.949	
Lemon oil	10000	62.5							0.837
Lemon on	15000	65							0.037
	20000	70.83							
Mixture of	5000	64.17							
	10000	66.67	456.09	2020255 45	0.34±0.29	100	6402.81	0.977	0.969
menthol+ lemon oils	15000	69.17	450.09	2920200.40	0.34±0.29	100			
lemon ons	20000	71.67							
R: Regress	ion	P:	Propabi	lity					

Table (2): Toxic effectof some plant oils (menthol, lemon and their mixture) against eggs of the cotton leaf worm, Spodopter littoralis Boisd

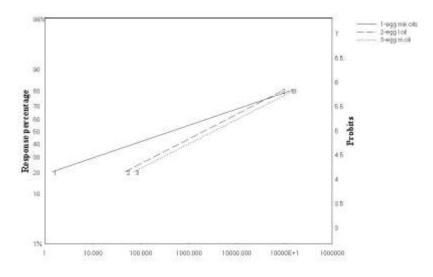


Fig. (1): LC-P lines for some plant oils against eggs of cotton leaf worm, S. litoralis

Influence of tested oils on 2nd instar larvae of *S.littoralis:*

The obtained data are summarized and illustrated in Table (3 and 4) and Figure (2).

The effect of the oils on S. littoralis 2nd instars larvae can be summarized as follows: 1) toxic effect, and 2) morphogenetic effect. The effect of the extracts on S.littoralis larvae revealed that mixture oils recorded relatively higher mortality percentage on S.littoralis larvae than Lemon oil and menthol oils (Table, 3). At higher concentration 20000 ppm mixture oils caused 86.7± 19.4 % mortality of treated S.littoralis larvae followed by menthol (86.7±13.3) and lemon (80.0±17.5%).

	laboratory conditions 27±2 °C and 65±5% RH.(L.S.D. == 15.4)											
		Conc.	M	Mortality after treatments %								
No.	Treatments	(ppm)	One day	Three days	Five days	Seven days	Total Mortality %					
		5000				6.67	6.7± 2.8 a					
1	Menthol oil	7500		6.67	6.67		13.4±5.9 a					
1		15000		40	13.33	13.33	66.6± 10.8 c					
		20000		6.67	40	40	86.7± 13.3 c					
		5000		6.67			6.7± 4.8 a					
2	2 Lemon oil	10000	6.67		26.67	20	53.4± 15.8 b					
2	Lemon on	15000	6.67	6.67	6.67	40	60.1± 11.6 bc					
		20000	6.67		20	53.33	80.0± 17.5 c					
	Minteres	5000	6.67	13.333		20	40.0± 12.8 b					
3	Mixture of	10000		6.67	33.33	20	60.0± 16.6 bc					
3	menthol+ lemon oils	15000		13.33	46.67	20	80.0± 22.8 c					
	lemon oils	20000		20	40	26.67	86.7± 19.4 c					
4	Control (Distilled water		0	0	0	0	0					

Table (3): Corrected mortality % of 2nd instar larvae of the cotton leaf worm, Spodoptera littoralis treated with some plant oils under laboratory conditions 27+2 C and 65+5% PH (I S D 4 - 4

As shown in Table (4), mixture of menthol and lemon oils exhibited the highest toxicity against 2nd instar larvae of S.littoralis followed by lemon and menthol extracts. The LC₅₀ values were 6813.79,11410.92 and 11944.89 ppm, respectively. The toxicity index values were 100, 59.71 and 57.04 for mixture oils followed by lemon and menthol oils, respectively. The slope values indicated that, mixture oils had the lowest value was 2.29 followed by 3.53 and 4.6 for lemon oil and menthol oil, respectively. Also, LC₉₀/ LC₅₀ values were 3.64, 2.30 and 1.90 for mixture of oils, lemon and menthol oil, respectively.

Table (4): Toxic effect of some plant oils against 2nd instar larvae of the cotton leaf worm, Spodoptera littoralis.

Treatments	Conc.	Corrected mortality %	LC ₅₀	LC ₉₀	Slope± S.D.	Toxicity indexLC ₅₀	LC ₉₀ / LC ₅₀	R	Ρ
	5000	6.67							
Menthol oil	7500	13.33	11944.89	22716.50	4.6± 0.95	57.04	1.90	0.990	0.783
	15000	66.67	11944.09	227 10.50		57.04	1.90	0.990	0.765
	20000	86.67							
	5000	6.67	11410.92	26309.88	3.53±0.89	59.71	2.30	0.974	
Lemon oil	10000	53.33							0.529
Lemon on	15000	60.00							0.529
	20000	80.00							
Mississa of	5000	40.00					3.64	0.989	
Mixture of menthol+	10000	60.00	6040 70	24782.15	2.29±0.78	100			0.898
lemon oils	15000	80.00	6813.79	24/02.15	2.29±0.76	100			
lemon ous	20000	86.67							
R: Regress	ion	P: F	Propabili	ty					

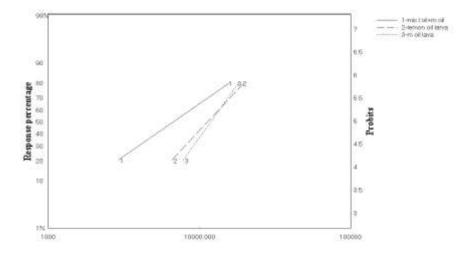


Fig. (2): LC-P lines for some plant oils against 2nd instar larvae of cotton leaf worm, S. *litoralis*

Treated 2nd instar larvae of cotton leaf worm, *S. littoralis* with each of menthol and lemon oils or their mixture caused malformation in treated larvae as shown in Fig. (3).However, the extracted oils had been shown to cause some morphological changes in treated larvae.



Fig.(3): Malformation of *S. littoralis* larvae treated with mixture of lemon and menthol oils (a), lemon oil (b) and menthol oil (c).

Influence of tested oils on S.littoralis pupae:

Data shown in (Table 5) indicated that, the mean proportion of non emerged pupae increased with increasing concentration of the extracted oils.

The toxic effect of the tested oil extracts on *S. littoralis* pupae revealed that all oil treatments significantly recorded high mortality percentages of *S. littoralis* pupae, especially with the mixure of menthol and lemon extract.

At the concentration of 20000 ppm, the mixture, lemon and menthol caused $86.7 \pm 10.7,84.4 \pm 17.3$ and 82.2 ± 16.6 %mortality, respectively.

Table (5): Non emergence proportion of *Spodopteralittoralis* pupae treated with some plant oils under laboratory conditions 27±2 ∘C and 65±5% RH (L.S.D. 5% = 12.4).

No.	Treatments	Conc.	Non eme treat	rgence a ments %	Mean of Non emergence %		
	Treatments	(ppm)	Three days	Five days	Seven days	Mean of Non emergence /	
		5000	86.67	60	60	68.89± 15.2 c	
1	Menthol oil	7500	86.67	66.67	60	71.11± 14.3 c	
1	Menthol OI	15000	93.33	73.33	73.33	80± 13.7 c	
		20000	93.33	80	73.33	82.22±16.6 cd	
			5000	26.67	60	73.33	53.33± 13.9 b
2	Lemon oil	10000	86.68	46.67	93.33	75.56± 12.6 c	
2	Lemon on	15000	100	66.67	66.67	77.78± 15.6 c	
		20000	100	80	73.33	84.44± 17.3 cd	
		5000	53.33	80	80	71.11± 12.6 c	
3	Mixture of menthol+	10000	60	80	86.67	75.56± 17.5 c	
3	lemon oils	15000	100	66.67	80	82.22± 16.4 cd	
		20000	100	86.67	73.33	86.67± 10.7 cd	
4	Control (Distilled water						

Control adult emergence after seven days 100%

As shown in Table (6), menthol was the most effective against *S.littoralis* pupa followed by mixture and lemon extract. The LC_{50} values were 1206.94, 1300.82 and 4135.59 ppm, respectively. Also, The toxicity index values were 100, 92.8 and 29.18 for menthol, mixture oils and lemon oils, respectively.

Table (6)	: Toxic	effect	of so	me plant	oils	against	cotton	leaf	worm,
	Spodop	otera lit	toralis	pupae ai	nd lab	oratory o	conditio	ns.	

Treatments	Conc.	Corrected non emergence %	LC ₅₀	LC ₉₀	Slope± S.D.	Toxicity indexLC₅₀	LC ₉₀ / LC ₅₀	R	Ρ
	5000	68.89							
Menthol oil	7500	71.11	1206.94	60217.22	0.75± 0.29	100	49.89	0.926	0.990
	15000	80							0.990
	20000 82.22								
	5000	53.33	4135.59	29895.50	1.49±0.30	29.18	7.23	0.977	
Lemon oil	10000	75.56							0.572
Lemon on	15000	77.78	4135.59						0.572
	20000	84.44							
Mixture of	5000	71.11							
menthol+	10000	75.56	1200 02	37295.36	0.88± 0.31	92.8	20 67	0.961	0.707
	15000	82.22	1300.82 37	31295.30	0.00± 0.31	92.0	28.67	0.901	0.707
lemon oils	20000	86.67							
R: Regress	sion	P: Pro	pability						

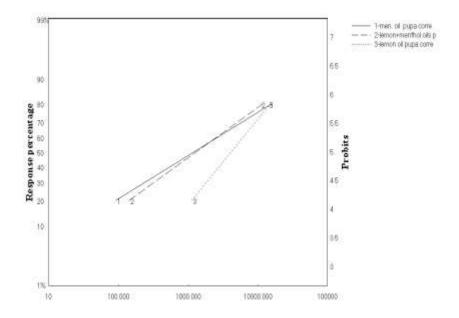


Fig.(4):LC-P lines for some plant oils against pupae of cotton leaf worm, *S. litoralis.*

S. littoralis pupae treated with the extracted oils (menthol, lemon and their mixture) caused malformation in the emerged moths as shown in Fig. (5). However, the extracted oils had been shown to cause some morphological changes in treated larvae.




Fig.(5): Malformation of cotton leaf worm adults due to treatment with mixture of lemon and menthol oils (b), lemon oil (c) and menthol oil (d) and the control (a).

(2) Semi-field bioassay

Effect of LC_{50} of each extract on 2nd instar larvae of *S. littoralis* was evaluated under semi-field conditions.

The obtained results indicated that ,mixure oils were the most effective against *S.littoralis* larvae followed by lemon and menthol compounds (Table, 7). TheLC₅₀ values were 6813.8, 11410.9 and 11944.9 ppm, respectively.

Table (7): Effiency of LC_{50} of plant extracts on the larvae of *S. littoralis* which fed on treated pepper leaves in semi- field conditions.

	LC ₅₀	1	Total				
Treatments	(ppm)		3	5	7	14	Mortality %
Menthol oil	11944.9			6.67	6.67	20	33.34
Lemon oil	11410.9			6.67	6.67	20	33.34
Mixture of menthol+ lemon oils	6813.8		6.67	6.67	13.33	20	46.67

DISCUSSION

Essential oils – inhibit embryonic development of *S. littoralis*

In the present study, oil extracts inhibit the embryonic development of *S. littoralis* eggs and treated eggs failed to hatch. Also, phenolic compounds significantly inhibited the embryonic development of the lepidopteron species, *Earias vittella* (Fab.) (Rao *et al*, 2005). It is possible that essential oils interact with a component of the membranes of the eggs (Opender and. Dhaliwal ,2001).

Essential oils – control metamorphosis in S. litoralis.

The tested oils had significant inhibitory effects on the larval development of *S. littoralis*. A similar response to crude oil extracts has been recorded against *S. littoralis* (Mohammed and Hany, 2013) as well as several lepidopteran species (Abd. El-Aziz and E.zz EL –Din 2007 & Hung et al., 2004). Hung et al (2007) demonstrated that the failure of *S. littoralis* larvae to grow was attributed to phenolic compounds in the essential oils.

The LC₅₀ values revealed that mixture of both methanol and limonene extracts was the most toxic to *S. littoralis* larvae. According to Sintim(2009) methanol extract exhibited high toxicity to *S. littoralis* larvae and the toxicity of the extract was attributed to the presense of phenolic compounds. Methanol and limonene (Opender and. Dhaliwal ,2001) caused a significant reduction in relative growth rate of lepidopteron larvae. Roth et. al (1997) illustrated that a reduction in relative growth rate due to both reduced efficiency of conversion of digested food and reduced relative consumption rate and caused a significant increase in mortality.

The present investigation obviously indicated that the tested oils exhibited deleterious effect on the pupae of *S. littoralis*. Also, phenol extracts caused reduction in moth performance of *S.littoralis* (Prakash and Ghosal, 1979).

REFERENCES

- Abd. El-Aziz, S. E. and E.zz EL –Din, A. A., 2007.Insecticidal Activity of some wild plant Extracts Agains tcotton leaf worm ,Spodoptera littoralis (B0isd .) (.Lepidoptera :Noctuidae) Pakistan Journal of Biological sciences ,10 : 2192-2197 -:1208
- Abd El-Wahab, H.A. (2003). Efficiency of leaves extracts of castor bean plant extracts against Aphis gossypii (Glover) and Tetranychus urticae Koch. on cucumber plant. J. Agric. Sci. Mansoura Univ., 28 (5): 4029-4038.
- Abbott, W.S. (1925). A method of computing the effectiveness of an imsecticide. J. Econ. Entomol., 18 : 265-267.
- El-Defrawi, M. E., Toppozada, A., Mansour, N. and Zeid, M. (1964): Toxicological studies on the Egyptian cotton leafworm, Prodenia litura. F.I. Susceptibility of different larval instars of Prodenia to insecticides. J.Econ. Entomol. 57, 591–598.
- Finney, D.J. (1971). Probit analysis. Cambridge univ., London pp 333.
- Farzana p (2012):insecticides –Advances in Integrated pest Management. Edited by Dr.Farzana p. publisher In Tech. pp. 7082 published online o5,January,2012.
- Harwood S.H.; A. F. Moldenke and R.E. Berry (1990).Toxicity of peppermint monoterpenes to the variegated cutworm (Lepidoptera: Noctuidae). J. Econ. Entomol. 83: 1761: 1767.
- Karamaouna F.; K. Athanasios; M. Antonion; P. Dimitrios; P. Moschos; P. Panagiota and T. Eleanna (2013). Insecticidal activity of plant essential oils against the vine mealybug, Planococcusficus. J. Insect Sci. 13 (142).
- Kathirvelu Baskar (2012):Antifeedant ,larvicidal and growth in hibitory effects of ononibol monohydrate isolated .From cassia tora l.against Helicoverpa armigera (Hub)and (Spodoptera litura (fab.) (Lepidoptera :Noctuidae). Chemosphere :88 (4) : 384-388.
- Magd El-Din and El-Gengaihi, S. E. (2000). Joint action of some botanical extracts against the Egyptian cotton leafwormSpodopteralittoralisBosid. (Lepidoptera: Noctuidae). Egypt. J. Biol. P. Cont. 10 (1): 51-56.
- Mickaelakis A.; D. Papachristos; D. Kimbaris and M. Polission (2011).Larvicidal evaluation of three Mentha species essential oils and their isolated major components against the West Nile virus mosquito. Hellenic Plant Protection J. 4: 35-48.
- Mohammed K. and E. K. Hany (2013).Control of Spodopteralittoralis (Biosd.)(Lepidoptera- Noctuidae) and TetranychusurticaeKoch.(Acari: Tetranychidae) by Coriander essential oil. J. Entomology. 10: 170-181.

- Noureddin B., Kacem R.,* M.Lamhamdi, Naima G.Nourouti, and F.Sayah: (2012) :Dietary effects of harmine, a β-carboline alkaloid, on development, energy reserves and α-amylase activity of Plodia interpunctella Hübner (Lepidoptera: Pyralidae). Saudi J Biol Sci. Jan 2012; 19(1): 73–80.
- Opender K., and G. S. Dhaliwal (2001): Advances in Biopesticide Research. Copyright © 2001 OPA Published by license under the Harwood Academic Publishers, PP. 198.
- Opender K., W. Suresh and G. S. Dhaliwal (2008). Essential oils as green pesticides: potential and constraints. Biopestic.Int.4(1): 63–84.
- Prakash, A. and Ghosal, S. (1979) Phytoecdysones. J. Sci. Ind. Res., 38, 632–647.
- Rao, N.V.; Maheswari, T.U. and Manjula.K. (2005).Review on Botanical Pesticides as Tools of Pest Management, pp: 1–16. Narosa Publishing House Pvt., Ltd
- Reda F.A.B.; Mona F.A.E.; Nehad M.E.B.; Mohammed H.A. and Hisham M.E.A. (2013). The activity of some detoxification enzymes in Spodopteralittoralis (Biosd.) larvae (Lepidoptera- Noctuidae) treated with two different insect growth regulators.Egypt. Acad. J. Biolog. Sci., 5(2): 19-27.
- Roth S, McDonald EP, Lindroth RL, 1997. Atmospheric CO2 and soil water availability: consequences for tree–insect interactions. Can. J. For. Res. 27, 1281–1290.
- Sharma, A.; Kaushal, P.; Sharma, K.C. and Kumar, R. (2006).Bioefficacy of some plant products against Diamondback moth Plutellaxylostella L. (Lepidoptera: Yponomeutidae). J. Entomo. Res. Soc., 30: 213–217.
- Sintim HO, Tashiro T, Motoyama N. 2009. Response of the cutworm Spodoptera litura to sesame leaves or crude extracts in diet. 13pp. Journal of Insect Science 9:52, available online: insectscience.org/9.52.
- Wang, X.W., L.Z., Ji, Q-U ,Zhang, Y.Liu and G.Q. Wang (2009)) Effects of elevated CO2 on feeding preference and performance of the gypsy moth (Lymantria dispar) larvae. J. App. Entomol.133(1):47-57.
- Hung, C. Y. C., Tsui, K. N. T., Wilson, J. M., Nawata, C. M., Wood, C. M. and Wright, P. A. (2007). Rhesus glycoprotein gene expression in the mangrove killifish Kryptolebias marmoratus exposed to elevated environmental ammonia levels and air. J. Exp. Biol. 210, 2419-2429.
- Hung, C. C., L. D. Guo, K. A. Roberts, and P. H. Santschi (2004), Upper ocean carbon flux determined by size-fractionated 234Th data and sediment traps in the Gulf of Mexico, Geochem. J., 38(6), 601–611.

تأثير بعض الزيوت النباتية على بعض الخصائص البيولوجية لدودة ورق القطن أمل السيد معروف معهد بحوث وقاية النباتات- الجيزة- جمهورية مصر العربية

تم دراسة تأثير كلا من زيت النعناع وزيت الليمون وخليطهما (بنسبة 1 : 1)والتى تم استخلاصهما فى معمل معهد وقاية النبات بالمنصورة – محافظة الدقهلية على كلا من كتل البيض والعمر اليرقى الثاني والعذراء لدودة ورق القطن .

ولقد اوضحت الدر اسة مايلي:-

عند معاملة بيض دودة ورق القطن: كان للذيوت المستخدمة تأثير مثبط للنمو الجنينى وتأثير مباشر بموت البيض خاصة عند المعاملة بمخلوط زيت النعناع وزيت الليمون. فعند استخدام التركيز المنخض (5000 جزء في المليون) كان هناك انخفاض معنوى في نسبة الفقس حيث بلغت 35.8 و 41.7 و 45.8 عند المعاملة بالمخلوط و ذيت الليمون وذيت النعناع على التوالىمقارنة بالكنترول%91,6 وقد بلغت الجرعة اللاذمة لقتل 50 % 456,09 و 2130,13 و 3456,17 جزء في المليون على التوالي.

أبدت المستخلصات تأثير مثبط للتطور في اليرقات المعاملة مع ظهور تشوهات في شكل اليرقات ا بالمقارنة بالكنترول , هذا بالاضافة الى التأثير القاتل. وقد بلغت الجرعة اللاذمة لقتل 50 % 6813,79 و 11410,93 و 11440,89 جزء في المليون على التوالي.

بالنسبة لمعاملة طور العذراء: كان المينثول الاكثر سمية على طور العزراء يلية المخلوط ثم الليمينول- كما تم حدوث تشوهات في الفراشات الناتجة من العزاري المعاملة

4- كما تم تقيم تأثير التركيز نصف المميت لكل مستخلص في تجربة حقلية – معملية.وقد أظهرت النتائج ان خليط كلا الزيتين كان له تأثيرا أعلى من كل زيت على حدة والتركيز النصف مميت كان ،68138، 11410,9 ،11410 جزء في المليون لكل من خليط الزيتين، زيت الليمون وزيت النعناع، على التوالي.

قام بتحكيم البحث

أ.د / عبد الستار إبراهيم عبد الكربم كلية الزراعة – جامعة المنصورة

ا د /حورية على عبد الوهاب

مركز البحوث الزراعية